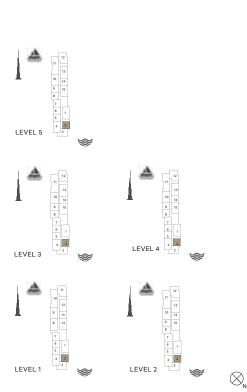


FLOOR PLANS





l	JNIT NO		SUITE AREA		BALCONY AREA		TOTAL AREA	
				SQFT	SQM	SQFT	SQM	SQFT
	102		69.27	746	4.57	49	73.84	795
202	202 302 402		69.42	747	4.57	49	73.99	796
502	502		09.42	/4/	4.37	49	13.99	790



PORT DE LA MER

La Côte

1 BEDROOM APARTMENT TYPE 2A
BUILDING 1 - LEVEL 1





UNIT NO.	SUITE AREA		BALCONY AREA		TOTAL AREA	
	SQM	SQFT	SQM	SQFT	SQM	SQFT
103	84.83	913	17.11	184	101.94	1097



PORT DE LA MER

La Côte

1 BEDROOM

APARTMENT TYPE 3A

BUILDING 1 - LEVEL 1

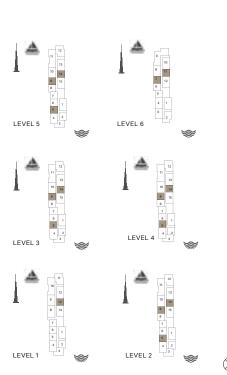




	SU	ITE	BALC	CONY	TOTAL	
UNIT NO.	AREA		AREA		AREA	
	SQM	SQFT	SQM	SQFT	SQM	SQFT
105	68.83	741	15.75	170	84.58	910



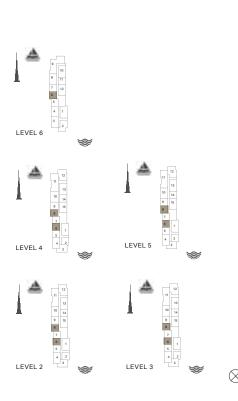
**BUILDING 1** 





l	JNIT NO	).	SU AR	ITE EA	BALCONY AREA		TOTAL AREA	
				SQFT	SQM	SQFT	SQM	SQFT
	113		68.83	741	8.44	91	77.27	832
205	5 209 214							
305	309	314						
405	409	414	68.82	741	8.44	91	77.26	832
505	509	514						
607								

1 BEDROOM APARTMENT TYPE 4
BUILDING 1 - LEVEL 2, 3, 4, 5 & 6

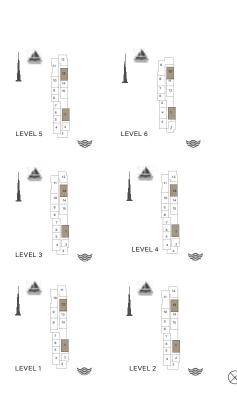


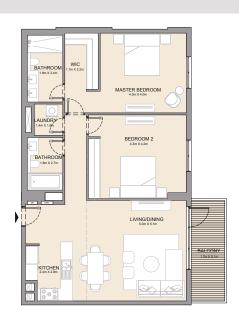


ι	JNIT NO	).	SU AR	ITE EA		CONY	TOTAL AREA	
			SQM	SQFT	SQM	SQFT	SQM	SQFT
206	306	406	68.82	741	4.57	49	73.39	790
506			00.02	741	4.57	49	13.39	7 90
208	308	408	69.19	745	4.57	49	73.76	794
508	606		09.19	743	4.37	49	13.16	194



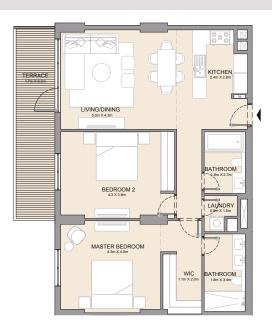
2 BEDROOM APARTMENT TYPE 1
BUILDING 1 - LEVEL 1, 2, 3, 4, 5 & 6





l	JNIT NO	·-	SUITE AREA		BALCONY AREA		TOTAL AREA	
				SQFT	SQM	SQFT	SQM	SQFT
101	201	301	115.29	1241	9.75	105	125.04	1346
401	501	601	113.23	1241	9.73	103	123.04	1340
112	213	313	114.88	1237	9.75	105	124.63	1342
413	513	610	114.00	1237	9.75	103	124.03	1342







UNIT NO.	SUITE AREA		BALCONY AREA		TOTAL AREA	
	SQM	SQFT	SQM	SQFT	SQM	SQFT
104	104.58	1126	15.75	170	120.33	1295

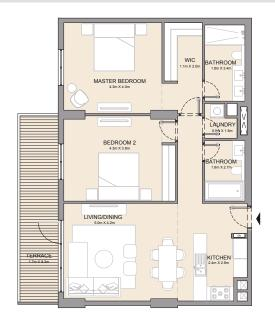


PORT DE LA MER

2 BEDROOM APARTMENT TYPE 4A

La Côte

BUILDING 1 - LEVEL 1

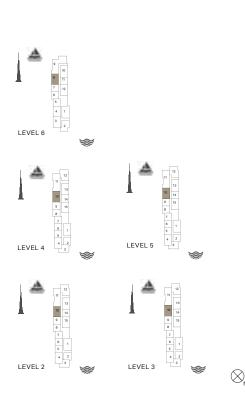


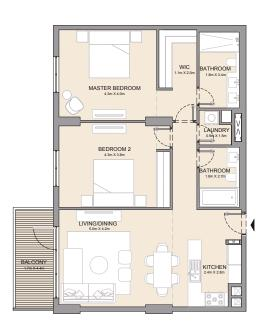


	SU	ITE	BALCONY		TOTAL	
UNIT NO.	AREA		AREA		AREA	
	SQM	SQFT	SQM	SQFT	SQM	SQFT
109	104.50	1125	15.75	170	120.25	1294



2 BEDROOM APARTMENT TYPE 4
BUILDING 1 - LEVEL 2, 3, 4, 5 & 6





l	ЈИІТ МО		SUITE AREA		BALCONY AREA		TOTAL AREA	
		SQM	SQFT	SQM	SQFT	SQM	SQFT	
210	210 310 410		104.50 1125	1125	8 44	91	112.94	1216
510	608		104.50	1125	0.44	91	112.94	1210





UNIT NO.	SUITE AREA		BALCONY AREA		TOTAL AREA	
	SQM	SQFT	SQM	SQFT	SQM	SQFT
111	119.61	1287	19.88	214	139.49	1501



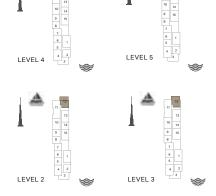
2 BEDROOM ABUILDING 1 -

APARTMENT TYPE 5

LEVEL 2, 3, 4 & 5

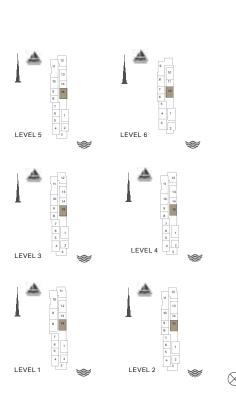


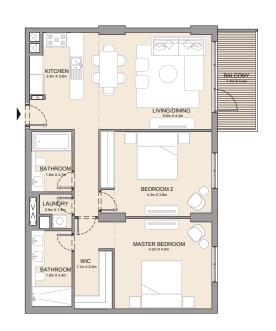
l	UNIT NO.			SUITE AREA		BALCONY AREA		ΓAL EA
				SQFT	SQM	SQFT	SQM	SQFT
212	12 312 412		119.61	1287	8.02	86	127.63	137/
512			119.01	1201	0.02	00	127.03	1374





2 BEDROOM APARTMENT TYPE 6
BUILDING 1 - LEVEL 1, 2, 3, 4, 5 & 6





	UNIT NO.			SUITE AREA		BALCONY AREA		TOTAL AREA	
				SQM	SQFT	SQM	SQFT	SQM	SQFT
	114	114 215 315		104.50	1125	8.44	91	112.94	1216
	415	515	612	104.50	1123	0.44	91	112.94	1210



PORT DE LA MER 2 BEDROOM APARTMENT TYPE 7 La Côte **BUILDING 1** 





UNIT NO.	SUITE AREA		BALCONY AREA		TOTAL AREA	
	SQM	SQFT	SQM	SQFT	SQM	SQFT
602	105.17	1132	35.81	385	140.98	1517



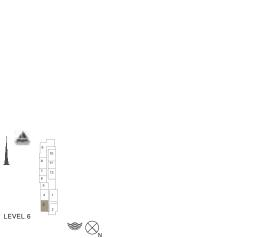
PORT DE LA MER

2 BEDROOM APARTMENT TYPE 8

La Côte

BUILDING 1 - LEVEL 6





UNIT NO.	SUITE AREA		BALCONY AREA		TOTAL AREA	
	SQM	SQFT	SQM	SQFT	SQM	SQFT
603	105.86	1139	49.35	531	155.21	1671





UNIT NO.		SUITE AREA		BALCONY AREA		TOTAL AREA		
		SQM	SQFT	SQM	SQFT	SQM	SQFT	
110	211	311	166.45	1702	19.85	214	186.30	2005
411	511		100.45	1792	19.00	214	100.30	2005



LEVEL 1

LEVEL 5

4 BEDROOM

APARTMENT TYPE 1

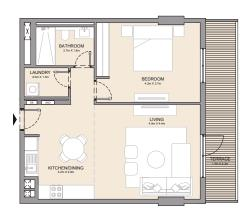
**BUILDING 1** 





UNIT NO.	SUITE AREA		BALCONY AREA		TOTAL AREA	
	SQM	SQFT	SQM	SQFT	SQM	SQFT
609	207.64	2235	65.60	706	273.24	2941



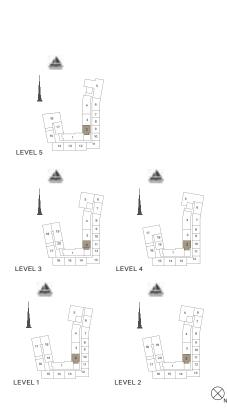




		SU	ITE	BALCONY		TOTAL		
UNIT NO.		AREA		AREA		AREA		
		SQM	SQFT	SQM	SQFT	SQM	SQFT	
108	108 109 110		68.83	741	13.23	142	82.06	883
111			68.83	741	12.21	131	81.04	872



BUILDING 2 - LEVEL 1, 2, 3, 4 & 5





UNIT NO.		SUITE AREA		BALCONY AREA		TOTAL AREA		
		SQM	SQFT	SQM	SQFT	SQM	SQFT	
102	202	302	79.52	856	8.44	91	87.96	947
402	502		19.52	000	0.44	91	67.90	941



PORT DE LA MER

1 BEDROOM APARTMENT TYPE 3A

La Côte

BUILDING 2 - LEVEL 1





UNIT NO.	SUITE AREA		BALCONY AREA		TOTAL AREA	
	SQM	SQFT	SQM	SQFT	SQM	SQFT
119	69.16	744	12.13	131	81.29	875

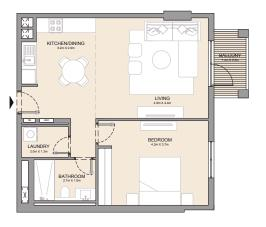


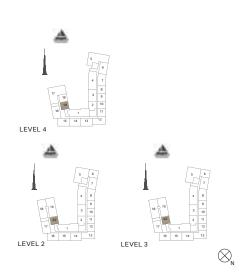
1 BEDROOM

APARTMENT TYPE 3

**BUILDING 2** 

LEVEL 2, 3 & 4





ı	UNIT NO.			ITE EA	BALCONY AREA		TOTAL AREA	
			SQM	SQFT	SQM	SQFT	SQM	SQFT
220	320	419	69.16	744	4.57	49	73.73	794



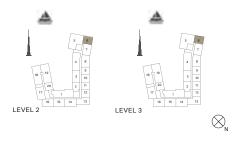
PORT DE LA MER

1 BEDROOM APARTMENT TYPE 4

La Côte

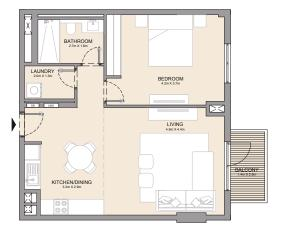
BUILDING 2 - LEVEL 2 & 3





UNIT NO.		SUITE AREA		BALCONY AREA		TOTAL AREA		
			SQM	SQFT	SQM	SQFT	SQM	SQFT
206	306		86.24	928	4.57	49	90.81	977



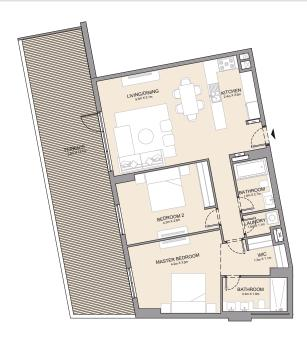




UNIT NO.	SUITE AREA		BALCONY AREA		TOTAL AREA	
	SQM	SQFT	SQM	SQFT	SQM	SQFT
418	68.47	737	4.57	49	73.04	786



PORT DE LA MER 2 BEDROOM APARTMENT TYPE 1A La Côte **BUILDING 2** 





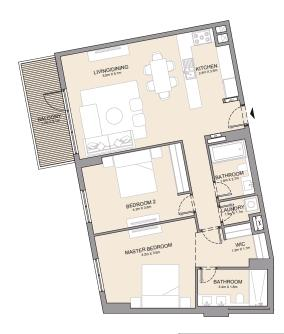
UNIT NO.	SUITE AREA		BALCONY AREA		TOTAL AREA	
	SQM	SQFT	SQM	SQFT	SQM	SQFT
116	111.67	1202	52.18	562	163.85	1764



2 BEDROOM AND BUILDING 2 -

APARTMENT TYPE 1 LEVEL 2, 3, 4 & 5



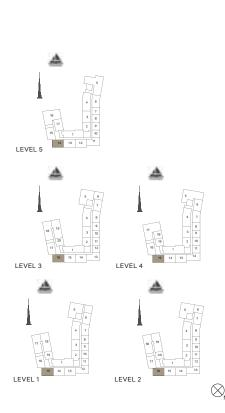


UNIT NO.		SUITE AREA		BALCONY AREA		TOTAL AREA		
		SQM	SQFT	SQM	SQFT	SQM	SQFT	
217	317	416	111 67	1202	9.75	105	121.42	1207
515			111.07		9.75	103	121.42	1307



BUILDING 2 -

LEVEL 1, 2, 3, 4 & 5





UNIT NO.		SUITE AREA		BALCONY AREA		TOTAL AREA		
		SQM	SQFT	SQM	SQFT	SQM	SQFT	
115	514		104.75	1128	8.81	95	113.56	1222
216	316	415	104.76	1128	8.81	95	113.57	1222



BATHROOM 3.4m X 1.8m	BATHROOM 2,7m × 1.5m	KITCHEN 2 an X 2 an
MASTER BEDROOM 4 om x 4 am	BEDROOM 2 3.dm x 4.3m	LIVING/DINING Law 15 to 10
		TERRACE Medication



UNIT NO.	SUITE AREA		BALCONY AREA		TOTAL AREA	
	SQM	SQFT	SQM	SQFT	SQM	SQFT
113	104.55	1125	23.20	250	127.75	1375
114	104.50	1125	23.19	250	127.69	1374







UNIT NO.	00	SUITE AREA		BALCONY AREA		ΓAL EA
	SQM	SQFT	SQM	SQFT	SQM	SQFT
112	108.44	1167	15.84	171	124.28	1338



2 BEDROOM **BUILDING 2** 

APARTMENT TYPE 5A LEVEL 1

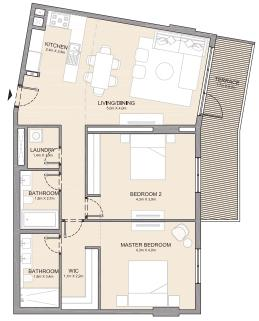
TOTAL

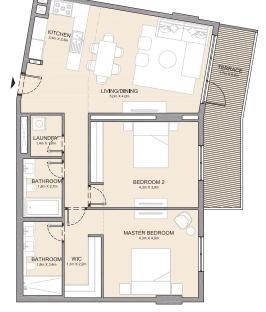
AREA

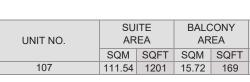
SQM SQFT

127.26 1370

169







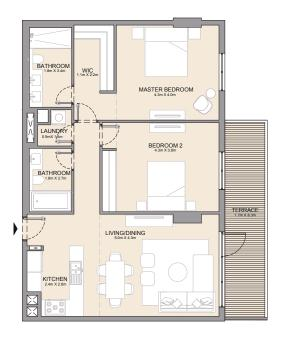




2 BEDROOM APA

APARTMENT TYPE 6A

BUILDING 2





UNIT NO.	SU AR		BALCONY AREA		TOTAL AREA	
	SQM	SQFT	SQM	SQFT	SQM	SQFT
106	104.50	1125	15.75	170	120.25	1294



2 BEDROOM APARTMENT TYPE 7A
BUILDING 2 - LEVEL 1

MASTER BEDROOM
1.1m x 2.2m

AJM X 4.0m

BEDROOM 2
4.3m x 3.6m

BATHROOM
1.1m x 2.7m

BATHROOM
1.1m x 2.7m

KITCHEN
2.4m x 2.8m



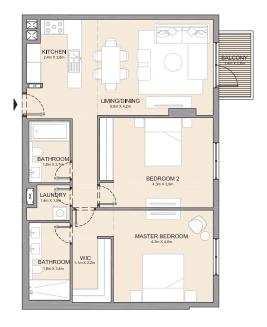
UNIT NO.		SUITE AREA		BALCONY AREA		TOTAL AREA	
	SQM	SQFT	SQM	SQFT	SQM	SQFT	
103	103.72	1116	15.75	170	119.47	1286	



2 BEDROOM

APARTMENT TYPE 8

BUILDING 2





UNIT NO.	SUITE AREA		BALCONY AREA		TOTAL AREA	
	SQM	SQFT	SQM	SQFT	SQM	SQFT
517	105.13	1132	4.57	49	109.70	1181



3 BEDROOM AF

APARTMENT TYPE 1A

LEVEL 1

BUILDING 2 -

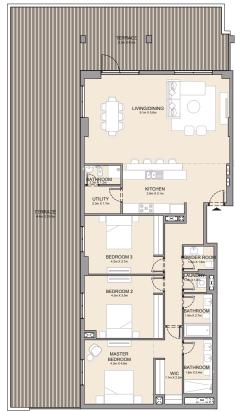


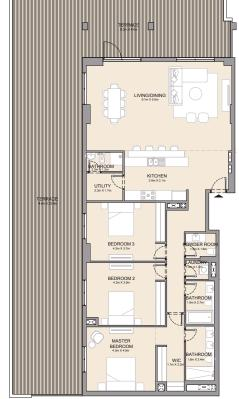
UNIT NO.	SUITE AREA		BALCONY AREA		TOTAL AREA	
	SQM	SQFT	SQM	SQFT	SQM	SQFT
118	180.05	1938	38.45	414	218.50	2352





3 BEDROOM APARTMENT TYPE 2A **BUILDING 2** LEVEL 1





UNIT NO.	SUITE AREA		BALCONY AREA		TOTAL AREA	
	SQM	SQFT	SQM	SQFT	SQM	SQFT
117	180.34	1941	155.94	1679	336.28	3620



3 BEDROOM

APARTMENT TYPE 2

BUILDING 2

LEVEL 2 & 3





UNIT NO.		SUITE AREA		BALCONY AREA		TOTAL AREA	
		SQM	SQFT	SQM	SQFT	SQM	SQFT
218 318		180.33	1941	21.56	232	201.89	2173





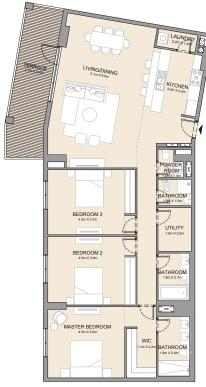


UNIT NO.	SUITE AREA		BALCONY AREA		TOTAL AREA	
	SQM	SQFT	SQM	SQFT	SQM	SQFT
105	204.71	2203	29.78	321	234.49	2524



**BUILDING 2** 

LEVEL 1



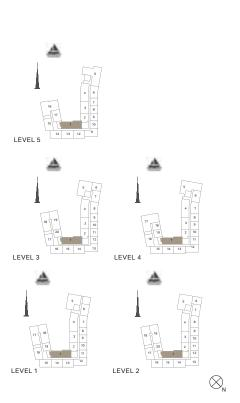


UNIT NO.	SUITE AREA		BALCONY AREA		TOTAL AREA	
	SQM	SQFT	SQM	SQFT	SQM	SQFT
104	169.38	1823	19.87	214	189.25	2037



3 BEDROOM
BUILDING 2

APARTMENT TYPE 5
- LEVEL 1, 2, 3, 4 & 5





UNIT NO.		SUITE AREA		BALCONY AREA		TOTAL AREA		
		SQM	SQFT	SQM	SQFT	SQM	SQFT	
101	201	301	182.16	1961	26.96	290	209.12	2251
401	501		102.10	1901	20.90	290	209.12	2231







UNIT NO.	SUITE AREA		BALCONY AREA		TOTAL AREA	
	SQM	SQFT	SQM	SQFT	SQM	SQFT
417	250.24	2694	56.36	607	306.60	3300







UNIT NO.	SUITE AREA		BALCONY AREA		TOTAL AREA	
	SQM	SQFT	SQM	SQFT	SQM	SQFT
405	236.17	2542	36.23	390	272.40	2932







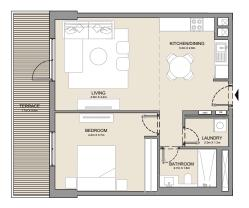
UNIT NO.	SUITE AREA		BALCONY AREA		TOTAL AREA	
	SQM	SQFT	SQM	SQFT	SQM	SQFT
516	241.46	2599	53.16	572	294.62	3171



1 BEDROOM

APARTMENT TYPE 1

BUILDING 3







UNIT NO.	SUITE AREA		BALCONY AREA		TOTAL AREA	
	SQM	SQFT	SQM	SQFT	SQM	SQFT
101	68.82	741	16.31	176	85.13	916



1 BEDROOM

APARTMENT TYPE 2

BUILDING 3







	UNIT NO.	SUITE AREA		BALCONY AREA		TOTAL AREA	
105 00 74 000 17 00 100 107 07 1450		SQM	SQFT	SQM	SQFT	SQM	SQFT
105   89.74   966   17.93   193   107.67   1159	105	89.74	966	17.93	193	107.67	1159



1 BEDROOM

APARTMENT TYPE 3a

**BUILDING 3** 

\_







UNIT NO.	SUITE AREA		BALCONY AREA		TOTAL AREA	
	SQM	SQFT	SQM	SQFT	SQM	SQFT
106	69.21	745	12.12	130	81.33	875

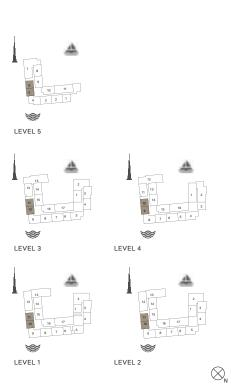


1 BEDROOM

APARTMENT TYPE 4

**BUILDING 3** 

- LEVEL 1, 2, 3, 4 & 5





UNIT NO.		SUITE AREA		BALCONY AREA		TOTAL AREA		
		SQM	SQFT	SQM	SQFT	SQM	SQFT	
110	210	409	68.78	740	1.53	16	70.31	757
310			68.88	741	1.53	16	70.41	758
505			68.83	741	1.53	16	70.36	757
111	211	311	69.22	745	1.53	16	70.75	762
410			69.09	744	1.53	16	70.62	760
506			69.21	745	1.53	16	70.74	761



PORT DE LA MER 1 BEDROOM APARTMENT TYPE 5 La Côte **BUILDING 3** 







UNIT NO.	SUITE AREA		BALC AR	CONY	TOTAL AREA	
	SQM	SQFT	SQM	SQFT	SQM	SQFT
403	68.97	742	0.00	0	68.97	742



BUILDING 3







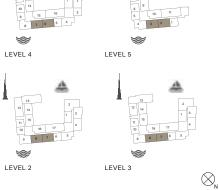
UNIT NO.	SUITE AREA		BALCONY AREA		TOTAL AREA	
	SQM	SQFT	SQM	SQFT	SQM	SQFT
107	104.50	1125	31.82	343	136.32	1467
108	104.45	1124	31.91	343	136.36	1468



2 BEDROOM

APARTMENT TYPE 1 **BUILDING 3** LEVEL 2, 3, 4 & 5





UNIT NO.		SUITE AREA		BALCONY AREA		TOTAL AREA		
		SQM	SQFT	SQM	SQFT	SQM	SQFT	
207	307	406	104.50	1125	8.16	88	112.66	1213
502			104.50	1123	0.10	00	112.00	1213
208	308	407	104.50	1125	8.44	91	112.94	1216
503			104.50	1123	0.44	91	112.94	1210



2 BEDROOM

APARTMENT TYPE 2A

BUILDING 3



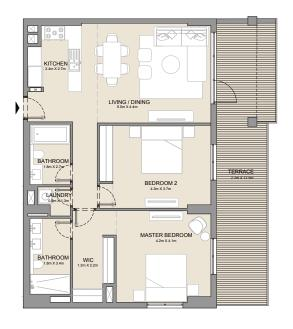




UNIT NO.	SUITE AREA		BALCONY AREA		TOTAL AREA	
	SQM	SQFT	SQM	SQFT	SQM	SQFT
103	111.53	1200	12.66	136	124.19	1337



**BUILDING 3** 







UNIT NO.	SUITE AREA		BALCONY AREA		TOTAL AREA	
	SQM	SQFT	SQM	SQFT	SQM	SQFT
104	104.95	1130	32.19	346	137.14	1476

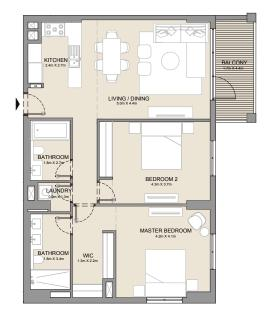


2 BEDROOM

APARTMENT TYPE 3

BUILDING 3 -

LEVEL 2&3







l	ЈИІТ ИО	١.	SUITE AREA		BALCONY AREA		TOTAL AREA	
			SQM	SQFT	SQM	SQFT	SQM	SQFT
204	304		104.95	1130	8.72	94	113.67	1224



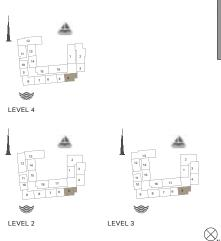
2 BEDROOM

APARTMENT TYPE 4

**BUILDING 3** 

LEVEL 2, 3 & 4





UNIT NO.		SUITE AREA		BALCONY AREA		TOTAL AREA		
		SQM	SQFT	SQM	SQFT	SQM	SQFT	
205	404		106.22	1143	9.21	99	115.43	1242
305			106.23	1143	9.21	99	115.44	1243



BUILDING 3







UNIT NO.	SUITE AREA		BALCONY AREA		TOTAL AREA	
	SQM	SQFT	SQM	SQFT	SQM	SQFT
109	116.17	1250	33.86	364	150.03	1615



2 BEDROOM APA BUILDING 3 -

APARTMENT TYPE 6A
- LEVEL 1



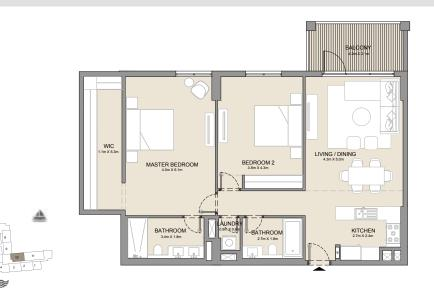




UNIT NO.	SUITE AREA		BALCONY AREA		TOTAL AREA	
	SQM	SQFT	SQM	SQFT	SQM	SQFT
116	114.71	1235	19.22	207	133.93	1442



2 BEDROOM APARTMENT TYPE 6
BUILDING 3 - LEVEL 2, 3, 4 & 5



			SUITE AREA		BALCONY AREA		TOTAL AREA	
ι	ON TINU	).						
			SQM	SQFT	SQM	SQFT	SQM	SQFT
216	316	415	114 71	1235	9.90	107	124.61	1341
510			114.71	1233	9.90	107	124.01	1341



LEVEL 4

LEVEL 2

LEVEL 5

2 BEDROOM **BUILDING 3** 

APARTMENT TYPE 7 LEVEL 2&3







201 104.91 1129 8.44
301   104.92   1129   8.44



UNIT NO.

SUITE

AREA

**BALCONY** 

AREA

SQFT

91

91

TOTAL

AREA

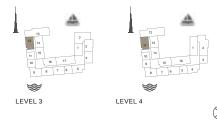
SQM SQFT

113.35 1220

113.36 1220

2 BEDROOM APARTMENT TYPE 9
BUILDING 3 - LEVEL 3 & 4

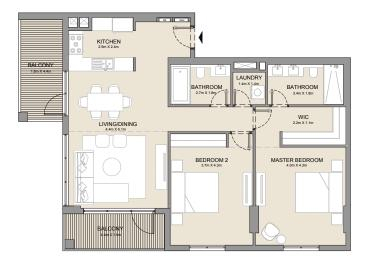




l	UNIT NO.		SUITE AREA		BALCONY AREA		TOTAL AREA	
			SQM	SQFT	SQM	SQFT	SQM	SQFT
312	411		112.09	1207	3.24	35	115.33	1241



BUILDING 3



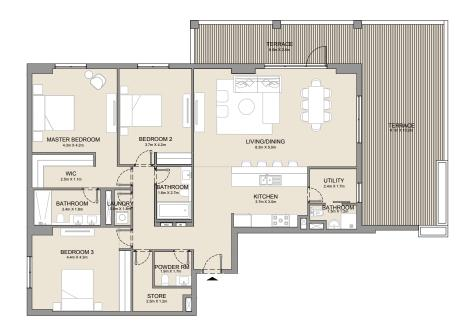




UNIT NO.	SUITE AREA		BALCONY AREA		TOTAL AREA	
	SQM	SQFT	SQM	SQFT	SQM	SQFT
504	108.66	1170	17.46	188	126.12	1358



BUILDING 3







UNIT NO.	SUITE AREA		BALCONY AREA		TOTAL AREA	
	SQM	SQFT	SQM	SQFT	SQM	SQFT
102	178.48	1921	63.55	684	242.03	2605

3 BEDROOM

APARTMENT TYPE 1

**BUILDING 3** 

LEVEL 2 & 3







UNIT NO.		SUITE AREA		BALCONY AREA		TOTAL AREA		
		SQM	SQFT	SQM	SQFT	SQM	SQFT	
202	302		178.47	1921	19.62	211	198.09	2132



3 BEDROOM APA

APARTMENT TYPE 2

BUILDING 3

LEVEL 1&2





UNIT NO.	SUITI AREA		BALCONY AREA		TOTAL AREA	
	SQM	SQFT	SQM	SQFT	SQM	SQFT
112	174.66	1880	29.73	320	204.39	2200
212	174.71	1881	29.52	318	204.23	2198











UNIT NO.	SUI AR		BALCONY AREA		TOTAL AREA	
	SQM	SQFT	SQM	SQFT	SQM	SQFT
113	178.21	1918	49.82	536	228.03	2454









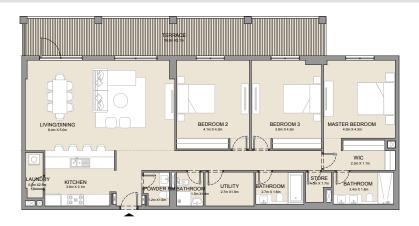
UNIT NO.	SUITE AREA		BALCONY AREA		TOTAL AREA	
51	SQM	SQFT	SQM	SQFT	SQM	SQFT
213	178.42	1920	20.09	216	198.51	2137



3 BEDROOM **BUILDING 3** 

APARTMENT TYPE 4A





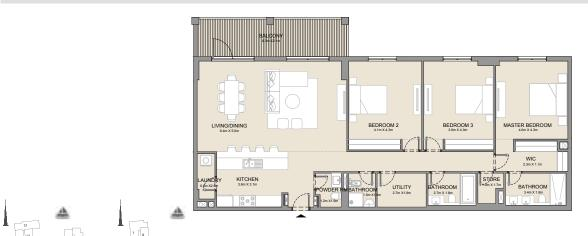


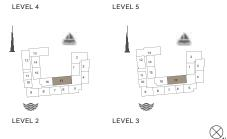


UNIT NO.	SUITE AREA		BALCONY AREA		TOTAL AREA	
	SQM	SQFT	SQM	SQFT	SQM	SQFT
117	174.77	1881	38.56	415	213.33	2296



3 BEDROOM APARTMENT TYPE 4
BUILDING 3 - LEVEL 2, 3, 4 & 5





l	UNIT NO.		SUITE AREA		BALCONY AREA		TOTAL AREA	
	SQI		SQM	SQFT	SQM	SQFT	SQM	SQFT
217	317	416	174.76	1881	19.45	209	194.21	2090
511			174.77	1881	19.45	209	194.22	2091



3 BEDROOM

APARTMENT TYPE 6

BUILDING 3







SUITE AREA		BALCONY AREA		TOTAL AREA	
SQM	SQFT	SQM	SQFT	SQM	SQFT
196.27	2113	26.43	284	222.70	2397
	AR SQM	AREA SQM SQFT	AREA AR	AREA AREA SQM SQFT SQM SQFT	AREA         AREA         AR           SQM         SQFT         SQM         SQFT         SQM



4 BEDROOM

APARTMENT TYPE 1A

**BUILDING 3** 







UNIT NO.	SUITE AREA		BALCONY AREA		TOTAL AREA	
	SQM	SQFT	SQM	SQFT	SQM	SQFT
313	215.40	2319	61.63	663	277.03	2982







 $\bigotimes_{N}$ 

UNIT NO.	SU AR		BALC AR		TOTAL AREA	
	SQM	SQFT	SQM	SQFT	SQM	SQFT
412	215.56	215.56 2320		380	250.89	2701



4 BEDROOM

APARTMENT TYPE 2 LEVEL 5

**BUILDING 3** 







UNIT NO.	SUITE AREA		BALCONY AREA		TOTAL AREA	
G 1.G.	SQM	SQFT	SQM	SQFT	SQM	SQFT
507	247.61	2665	87.57	943	335.18	3608



1 BEDROOM APARTMENT TYPE 1A
BUILDING 4 - LEVEL 1





UNIT NO.	SUITE AREA		BALCONY AREA		TOTAL AREA	
	SQM	SQFT	SQM	SQFT	SQM	SQFT
110	71.95	774	20.05	216	92.00	990



PORT DE LA MER

1 BEDROOM APARTMENT TYPE 2A

La Côte

BUILDING 4 - LEVEL 1





UNIT NO.	SUITE AREA		BALCONY AREA		TOTAL AREA	
	SQM	SQFT	SQM	SQFT	SQM	SQFT
111	71.96	775	16.73	180	88.69	955



PORT DE LA MER

1 BEDROOM APARTMENT TYPE 3A

La Côte

BUILDING 4 - LEVEL 1





UNIT NO.	SUITE AREA		BALCONY AREA		TOTAL AREA	
	SQM	SQFT	SQM	SQFT	SQM	SQFT
109	68.83			145	82.29	886



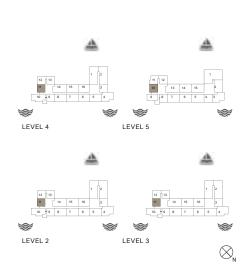
PORT DE LA MER

1 BEDROOM

La Côte

BUILDING 4



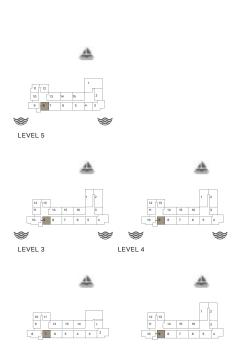


UNIT NO.		SUITE AREA		BALCONY AREA		TOTAL AREA		
		SQM	SQFT	SQM	SQFT	SQM	SQFT	
211	311	411	68.83	741	4.57	49	73.39	790
510			00.03	741	4.57	49	13.39	790

APARTMENT TYPE 3

LEVEL 2, 3, 4 & 5







UNIT NO.		SUITE AREA		BALCONY AREA		TOTAL AREA		
		SQM	SQFT	SQM	SQFT	SQM	SQFT	
107			68.83	741	4.55	49	73.37	790
209	309		69.09	744	4.55	49	73.64	793
409	508		69.10	744	4.55	49	73.65	793







UNIT NO.	SUITE AREA		BALCONY AREA		TOTAL AREA	
	SQM	SQFT	SQM	SQFT	SQM	SQFT
101	68.83	741	13.26	143	82.09	884



APARTMENT TYPE 7

**BUILDING 4** 





UNIT NO.	SUITE AREA		BALCONY AREA		TOTAL AREA	
	SQM	SQFT	SQM	SQFT	SQM	SQFT
509	73.61	792	29.05	313	102.66	1105







UNIT NO.	SUITE AREA		BALCONY AREA		TOTAL AREA	
	SQM	SQFT	SQM	SQFT	SQM	SQFT
504	68.81	741	10.55	114	79.36	854





UNIT NO.	SUITE AREA		BALCONY AREA		TOTAL AREA	
	SQM	SQFT	SQM	SQFT	SQM	SQFT
113	104.07	1120	15.84	171	119.91	1291
114	104.37	1123	15.84	171	120.22	1294







UNIT NO.	SUITE AREA		BALCONY AREA		TOTAL AREA	
	SQM	SQFT	SQM	SQFT	SQM	SQFT
112	117.33	1263	16.50	178	133.83	1441







UNIT NO.	SUITE AREA		BALCONY AREA		TOTAL AREA	
	SQM	SQFT	SQM	SQFT	SQM	SQFT
108	113.71	1224	29.48	317	143.19	1541





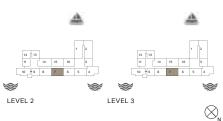


UNIT NO.	SUITE AREA		BALCONY AREA		TOTAL AREA	
	SQM	SQFT	SQM	SQFT	SQM	SQFT
105	104.53	1125	29.86	321	134.40	1447
106	104.50	1125	29.86	321	134.37	1446



2 BEDROOM APARTMENT TYPE 8
BUILDING 4 - LEVEL 2, 3, 4 & 5





LEVEL 5

UNIT NO.		SUITE AREA		BALCONY AREA		TOTAL AREA		
		SQM	SQFT	SQM	SQFT	SQM	SQFT	
207	307	407	104 53	1125	10.67	115	115.20	1240
506			104.55	1123	10.07	115	113.20	1240
408	507		104.50	1125	10.55	114	115.05	1238







UNIT NO.	SUITE AREA		BALCONY AREA		TOTAL AREA	
	SQM	SQFT	SQM	SQFT	SQM	SQFT
405	104.07	1120	10.55	114	114.62	1234



2 BEDROOM APARTMENT TYPE 10

**BUILDING 4** LEVEL 5





UNIT NO.	SUITE AREA		BALCONY AREA		TOTAL AREA	
	SQM	SQFT	SQM	SQFT	SQM	SQFT
503	115.94	1248	35.81	385	151.75	1633



BUILDING 4 - LEVEL 5





UNIT NO.	SU AR		BALC AR	CONY	TOTAL AREA	
	SQM	SQFT	SQM	SQFT	SQM	SQFT
502	104.50	1125	7.05	76	111.55	1201





UNIT NO.		SUITE		BALC	CONY	TOTAL		
		AREA		AREA		AREA		
		SQM	SQFT	SQM	SQFT	SQM	SQFT	
201	301		165.87 1785		21.56	232	187.42	2017
202	302		165.45	1781	21.55	232	187.01	2013
401			165.87	1785	21.55	232	187.42	2017
402			165.45	1781	21.56	232	187.01	2013



LEVEL 2

PORT DE LA MER La Côte

4 BEDROOM

APARTMENT TYPE 1

**BUILDING 4** 

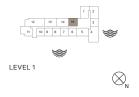




UNIT NO.	SU AR		BALC AR		TOTAL AREA	
	SQM	SQFT	SQM	SQFT	SQM	SQFT
501	232.50	2503	85.70	922	318.20	3425







UNIT NO.	SU AR	ITE EA	BALC AR	CONY	TOTAL AREA	
	SQM	SQFT	SQM	SQFT	SQM	SQFT
115	77.25	831	15.84	171	93.09	1002



1 BEDROOM APAR

APARTMENT TYPE 2

BUILDING 5

DING 5 - LEVEL 1, 2, 3 & 4







ı	UNIT NO.			SUITE AREA		BALCONY AREA		TAL EA		
			SQM SQFT		SQM	SQFT	SQM	SQFT		
103	203	303 68.83	68 83	60 02	60.03	741	4.57	49	73.40	790
403			00.03	741	4.57	49	73.40	790		

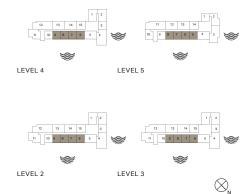


APARTMENT TYPE 4

BUILDING 5 - LEVEL 2, 3, 4 & 5



_											
	UNIT NO.		UNIT NO.		UNIT NO. SUITE			BALCONY AREA		TOTAL AREA	
			SQM	SQFT	SQM	SQFT	SQM	SQFT			
	206	207	208								
	209	306	307				70	75.28	810		
	308	309	407	68.83	741	6.46					
	408	409	505								
	506	507	508								
	406			68.82	741	6.46	70	75.28	810		





PORT DE LA MER La Côte 1 BEDROOM

APARTMENT TYPE 5

BUILDING 5





UNIT NO.		ITE EA	BALCONY AREA		TOTAL AREA	
	SQM	SQFT	SQM	SQFT	SQM	SQFT
501	67.60	728	20.06	216	87.66	944



PORT DE LA MER La Côte 1 BEDROOM BUILDING 5 APARTMENT TYPE 6

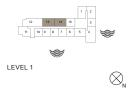




UNIT NO.		ITE EA	BALC AR	CONY	TOTAL AREA	
	SQM	SQFT	SQM	SQFT	SQM	SQFT
510	78.88	849	32.92	354	111.79	1203







UNIT NO.	SU AR		BALC AR		TOTAL AREA	
	SQM	SQFT	SQM	SQFT	SQM	SQFT
113	104.07	1120	15.75	170	119.82	1290
114	104.07	1120	15.84	171	119.91	1291



APARTMENT TYPE 2

BUILDING 5

LEVEL 2, 3 & 4







l	UNIT NO.		SUITE AREA		BALCONY AREA		TOTAL AREA	
			SQM SQFT		SQM	SQFT	SQM	SQFT
201	201 301 401		109.83	1182	9.07	98	118.91	1280









ı	UNIT NO.		SUITE AREA		BALCONY AREA		TOTAL AREA	
				SQFT	SQM SQFT		SQM	SQFT
102	202	302	109.44	1178	9.07	98	118.51	1276
402			109.44	1178	9.08	98	118.52	1276



APARTMENT TYPE 4 **BUILDING 5** LEVEL 2, 3 & 4



12	9 8 1		5	3 4	*	12 13 14 15	3 3 4	*
	*	#						
LEVEL 2					LEVEL	3	6	$\geqslant$

	UNIT NO.			SUITE AREA		BALCONY AREA		TOTAL AREA	
1				SQM	SQFT	SQM	SQFT	SQM	SQFT
ı	211	311	411	116.15	1250	8.95	96	125.11	1347







UNIT NO.	SUITE AREA		BALCONY AREA		TOTAL AREA	
	SQM	SQFT	SQM	SQFT	SQM	SQFT
105	104.50	1125	24.61	265	129.11	1390





UNIT NO.	SUITE AREA		BALCONY AREA		TOTAL AREA	
	SQM	SQFT	SQM	SQFT	SQM	SQFT
502	103.58	1115	33.45	360	137.03	1475



 $\bigotimes_{N}$ 

3 BEDROOM APARTMENT TYPE 1

**BUILDING 5** - LEVEL 1, 2, 3, 4 & 5





UNIT NO.			SUITE AREA		BALCONY AREA		TOTAL AREA	
			SQM	SQFT	SQM	SQFT	SQM	SQFT
112	212	312	168.56	1814	17.88	192	186.43	2007
412	511							



3 BEDROOM APARTMENT TYPE 2
BUILDING 5 - LEVEL 1, 2, 3 & 4



12 13 14	1 2 3 6 5 4	12 13 11 10 9 8	1 2 3 7 6 5 4
*		¥	*
LEVEL 1	L	EVEL 2	$\bigotimes_{N}$

LEVEL 4

	UNIT NO.			SUITE AREA		BALCONY AREA		TOTAL AREA	
				SQM	SQFT	SQM	SQFT	SQM	SQFT
	104	204	304	165.33	1780	18.55	200	183.88	1979
	404								

