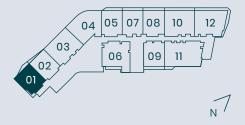




1	ВЕ	D	R O	ОМ
Type 1A	Unit	01	Leve	ls 17-40
			Sq.M	Sq.Ft
Suite area		9	94.01	1,011.92
Balcony a	rea		6.63	71.36
Total area		10	0.64	1,083.28

^{*}Refer to sales schedule for individual specific unit areas



B L U E W A T E R S I S L A N D

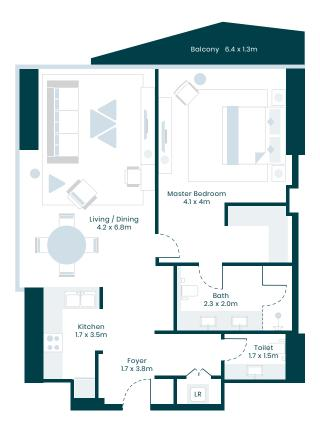


PALM JUMEIRAH



BURJ AL ARAB







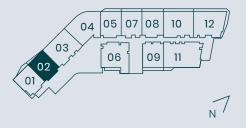


1 B E D R O O M Type 1B Unit 02 Levels 17-40 sq.M sq.Ft Suite area 95.71 1,030.21 Balcony area 5.99 64.48

101.70

1.094.69

Total area



B L U E W A T E R S I S L A N D



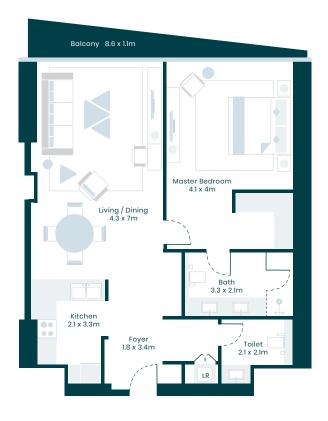
PALM JUMEIRAH



BURJ

AL ARAB



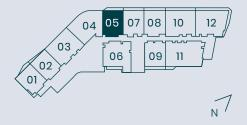




^{*}Refer to sales schedule for individual specific unit areas



Image: sq.M Sq.Ft Suite area 95.56 1,028.60 Balcony area 932 100.32 Total area 104.88 1,128.92



B L U E W A T E R S I S L A N D

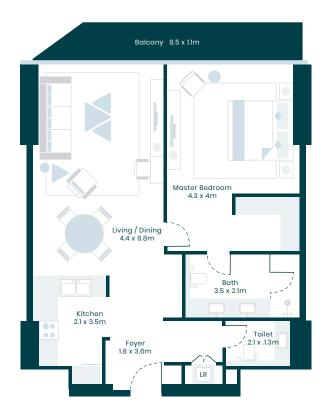


PALM JUMEIRAH











^{*}Refer to sales schedule for individual specific unit areas



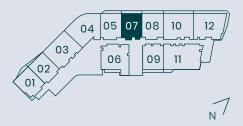
1 BEDROOM

Type 1D	Unit 07-06*	Levels 17-21
, ı		

	Sq.M	Sq.Ft
Suite area	94.29	1,014.93
Balcony area	10.45	112.48
Total area	104.74	1,127.41

^{*}Refer to sales schedule for individual specific unit areas

^{*}From level 17 to 19 unit number is 07 & for level 20 & 21 unit number is 06



B L U E W A T E R S I S L A N D

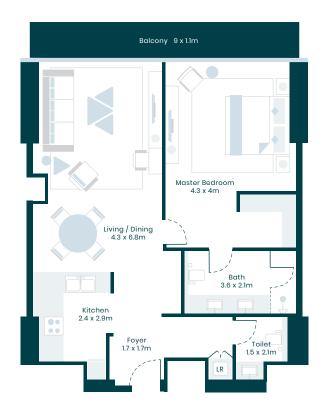


PALM JUMEIRAH



BURJ AL ARAB







EMIRATES GOLF COURSE

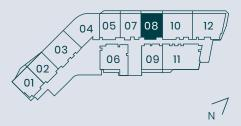


1 BEDROOM

	Sq.M	Sq.Ft
Suite area	95.05	1,023.1
Balcony area	10.45	112.48
Total area	105.50	1,135.59

^{*}Refer to sales schedule for individual specific unit areas

^{*}From level 17 to 19 unit number is 08 & for level 20 & 21 unit number is 07



B L U E W A T E R S I S L A N D

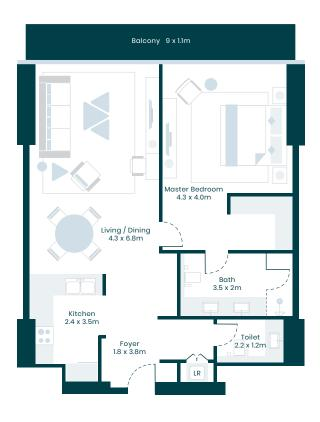


PALM JUMEIRAH



BURJ AL ARAB







EMIRATES GOLF COURSE



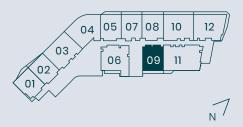
1 BEDROOM

Type IF Un	it 09-08 *	Levels 17-40
-------------------	-------------------	--------------

	Sq.M	Sq.Ft
Suite area	96.04	1,033.77
Balcony area	10.71	115.28
Total area	106.75	1,149.05

^{*}Refer to sales schedule for individual specific unit areas

^{*}From level 17 to 19 unit number is 09 & for level 20-40 unit number is 08



B L U E W A T E R S I S L A N D

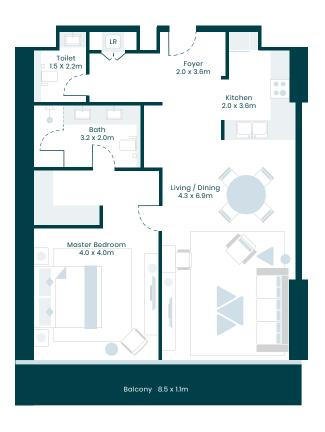


PALM JUMEIRAH



BURJ AL ARAB







EMIRATES GOLF COURSE



PALM JUMEIRAH BURJ AL ARAB





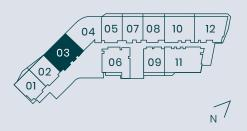


2 BEDROOMS

Type 2A Unit 03 Levels 17-4	Type 2A	Unit 03	Levels	17-40
-----------------------------	---------	----------------	--------	-------

Sq.M	Sq.Ft
142.70	1,536.0
0.00	0.00
142.70	1,536.0
	142.70 0.00

^{*}Refer to sales schedule for individual specific unit areas







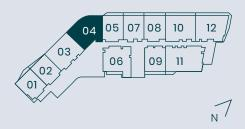


2 BEDROOMS

	Туре	2B	Unit	04	Levels	17-40
--	------	----	------	----	--------	-------

Sq.M	Sq.Ft
146.77	1,579.82
0.00	0.00
146.77	1,579.82
	146.77 0.00

^{*}Refer to sales schedule for individual specific unit areas



B L U E W A T E R S I S L A N D PALM JUMEIRAH













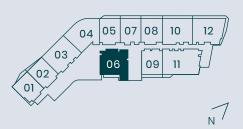
BEDROOMS

Type 2C Unit 06-03* Le	evels 17-40
------------------------	-------------

Sq.M	Sq.Ft
134.09	1,443.33
8.34	89.77
142.43	1,533.10
	134.09 8.34

^{*}Refer to sales schedule for individual specific unit areas

^{*}From level 17 to 40 unit number is 06 & for level 41 to 43 unit number is 03



BLUEWATERS

ISLAND







BURJ AL ARAB







EMIRATES GOLF COURSE



BLUEWATERS

ISLAND



BURJ AL ARAB







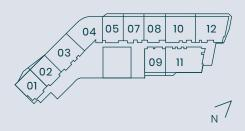
2 BEDROOMS

Type 2C	Unit 06-03*	Levels 17-40
----------------	--------------------	--------------

	Sq.M	Sq.F
Suite area	134.09	1,443.3
Balcony area	8.34	89.7
Total area	142.43	1,533.1

^{*}Refer to sales schedule for individual specific unit areas

^{*}MEP Level 20-21







^{*}From level 17 to 40 unit number is 06 & for level 41 to 43 unit number is 03

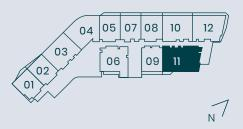


2 BEDROOMS

	Sq.M	Sq.Ft
Suite area	172.62	1,858.07
Balcony area*	4.40	47.36
Total area	177.02	1,905.43

^{*}Balcony area varies by floor, refer to sales schedule for individual specificunit areas

^{*}From level 17 to 19 unit number is 11 & from level 20 to 40 unit number is 10



B L U E W A T E R S I S L A N D PALM JUMEIRAH



BURJ











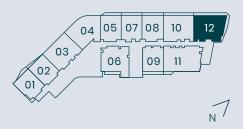
2 BEDROOMS

Type 2E	Unit 12-11*	Levels 17-21
----------------	--------------------	--------------

	Sq.M	Sq.Ft
Suite area	133.70	1,439.13
Balcony area*	11.51	123.89
Total area	145.21	1,563.03

^{*}Balcony area varies by floor, refer to sales schedule for individual specific unit areas

^{*}From level 17 to 19 unit number is 12 & for level 20 & 21 unit number is 11



B L U E W A T E R S I S L A N D



PALM JUMEIRAH



BURJ AL ARAB







P A L M V I F W



PALM JUMEIRAH BURJ AL ARAB



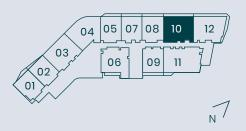




2 BEDROOMS

Type 2F	Unit 10	Levels 17-21
	Sq.M	Sq.Ft
Suite area	143.73	1,547.10
Balcony area	15.63	168.24
Total area	159.36	1,715.34

^{*}Refer to sales schedule for individual specific unit areas







EMIRATES GOLF COURSE



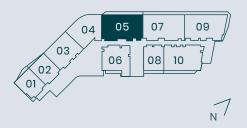
BEDROOMS 3

Type 3A	Unit 05	Le	evels 22-40
		Sq.M	Sq.Ft
Suite area		189.91	2,044.17
Balcony are	а	19.68	211.83

209.59

2.256.01

Total area



B L U E W A T E R S I S L A N D

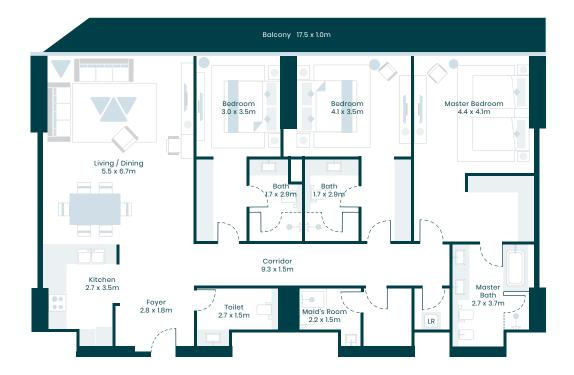


PALM JUMEIRAH



BURJ AL ARAB







EMIRATES GOLF COURSE

^{*}Refer to sales schedule for individual specific unit areas





BURJ AL ARAB



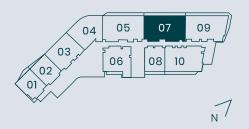




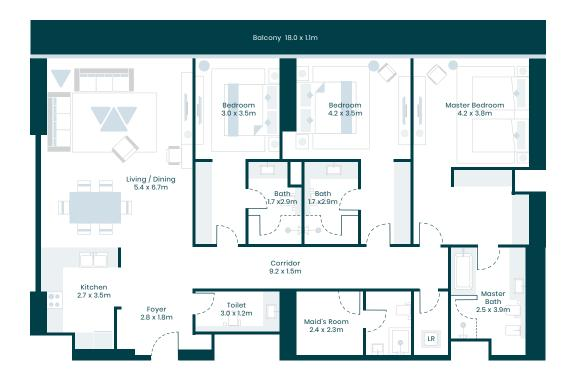
3 BEDROOMS

Type 3B	Unit 07	Le	evels 22-40
		Sq.M	Sq.Ft
Suite area		191.88	2,065.38
Balcony area	а	20.81	224.00
Total area		212.69	2,289.38

^{*}Refer to sales schedule for individual specific unit areas









EMIRATES GOLF COURSE



B L U E W A T E R S I S L A N D



BURJ AL ARAB





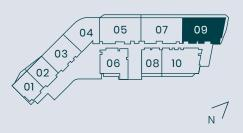


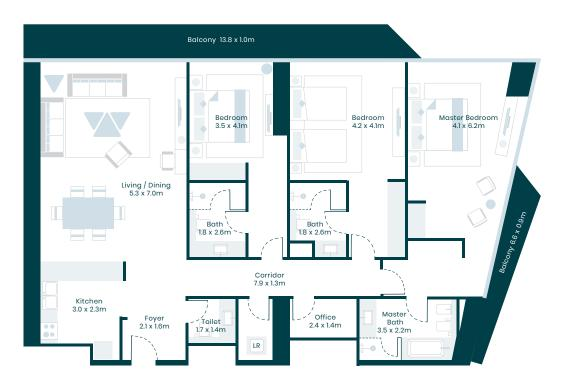
3 BEDROOMS

Type 3C	Unit 09	Levels 22-40
----------------	----------------	---------------------

Sq.M	Sq.Ft
181.83	1,957.20
20.39	219.48
202.22	2,176.68
	181.83 20.39

^{*}Balcony area varies by floor, refer to sales schedule for individual specific balcony areas.









B L U E W A T E R S I S L A N D



BURJ AL ARAB





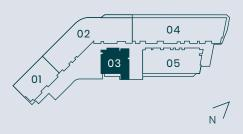


2 BEDROOMS

Type 2C	Unit 03	Levels 41-43
----------------	----------------	---------------------

	Sq.M	Sq.Ft
Suite area	134.09	1,443.33
Balcony area	8.34	89.77
Total area	142.43	1,533.10

^{*}Balcony area varies by floor, refer to sales schedule for individual specific balcony areas.







EMIRATES GOLF COURSE





BURJ AL ARAB







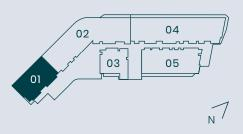


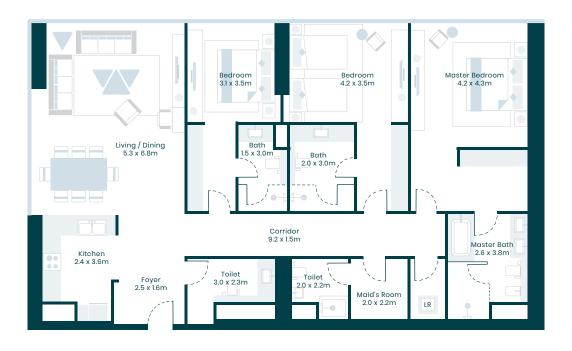
3 BEDROOMS

Type 3D	Unit 01	Levels 41-43

	Sq.M	Sq.Ft
Suite area	190.25	2,047.83
Balcony area	0.00	0.00
Total area	190.25	2,047.83

^{*}Balcony area varies by floor, refer to sales schedule for individual specific balcony areas.







EMIRATES GOLF COURSE



PALM JUMEIRAH BURJ AL ARAB







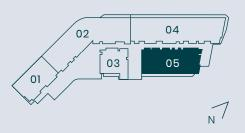


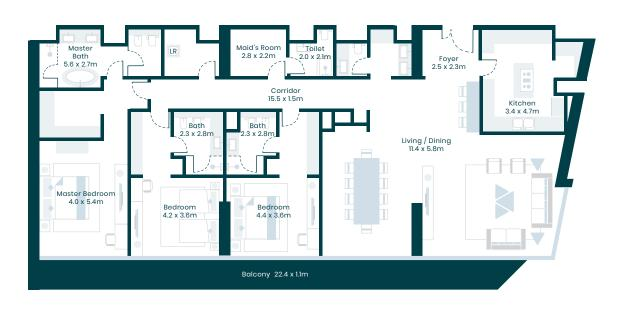
3 BEDROOMS

Type 3E Unit 05 Levels 41-43

	Sq.M	Sq.Ft
Suite area	268.47	2,889.79
Balcony area	26.61	286.43
Total area	295.08	3,176.21

^{*}Balcony area varies by floor, refer to sales schedule for individual specific balcony areas.







EMIRATES GOLF COURSE



PALM JUMEIRAH BURJ AL ARAB





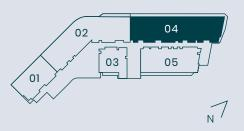




4 BEDROOMS

	Sq.M	Sq.Ft
Suite area	421.33	4,535.15
Balcony area	58.72	632.06
Total area	480.63	5,173.46

^{*}Balcony area varies by floor, refer to sales schedule for individual specific balcony areas.



Balcony 41.8 x 1.1m Bedroom Redroom Redroom 4.2 x 3.5m 4.2 x 3.5m 4.2 x 3.8m Living 8.5 x 8.2m Dining 8.6 x 4.7m Bath Bath 2.3 x 2.8m 2.3 x 2.8 m Master Bedroom 2.3 x 2.8m 8.9 x 6.7m Kitchen 4.9 x 3.4m Corridor Master 15.1 x 1.4m Bath / Playroom 4.5 x 3.0m Office 4.2 x 2.2m Maid's Room 2.9 x 2.3m 4.1 x 2.3m 3.5 x 2.3 m



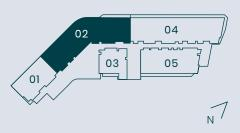
EMIRATES GOLF COURSE



4 BEDROOMS

Type 4B	Unit 02	Le	vels 41-43
		Sq.M	Sq.Ft
Suite area	43	2.63	4,656.79
Balcony are	a 1	4.59	157.05
Total area	44	9.05	4,833.53

^{*}Balcony area varies by floor, refer to sales schedule for individual specific balcony areas.



B L U E W A T E R S I S L A N D P A L M J U M E I R A H





BURJ AL ARAB





*Disclaimer: (1.) All room dimensions are measured to structural elements and exclude wall finishes and construction tolerance. (2.) All dimensions have been provided by our consultant architects. (3.) All materials, dimensions & drawings are approximate. Information is subject to change without notice. (4.) Actual suite area may vary from the stated area. Drawings are not to scale. The developer reserves the right to make revisions. (5.) Calculation of suite area is measured as the area bounded by the centre line of demising wall or partition walls separating one units from another unit, the exterior face of all walls, and the exterior face of the corridor wall enclosing the adjoining unit. Calculation of balcony area is measured as the area bounded by the centre line of demising wall or partition walls separating one units from another unit, the utmost face of the enclosing guard and the external face of the unit.

For sales enquiries please visit palmview.com