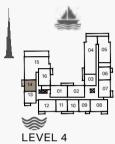


ι	UNIT NO.			ITE EA	BALC AR		TO <sup>*</sup>	TAL EA
			SQM	SQFT	SQM	SQFT	SQM	SQFT
103	104	203						
204	303	304	68.83	741	7.17	77	76.00	818
403	503	504						





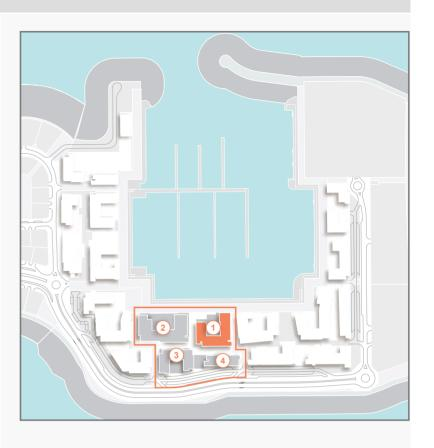










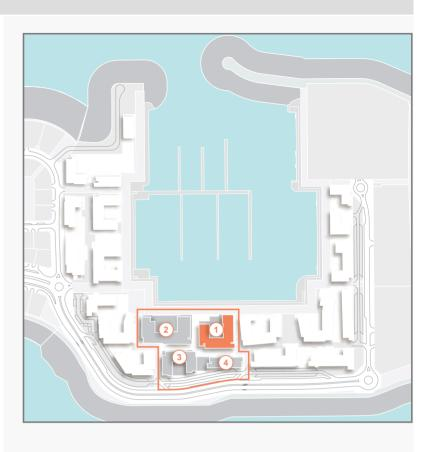


UNIT	NO.		SUITE AREA		CONY	TOTAL AREA	
		SQM	SQFT	SQM	SQFT	SQM	SQFT
117		68.83	741	8.34	90	77.17	831
215	315	68.85	741	8.44	91	77.29	832
414		68.84	741	8.44	91	77.28	832
514		68.83	741	8.44	91	77.27	832



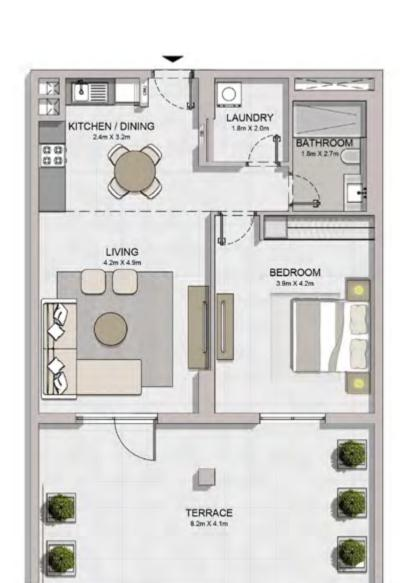


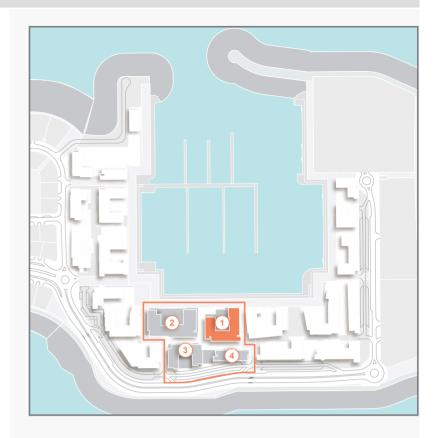


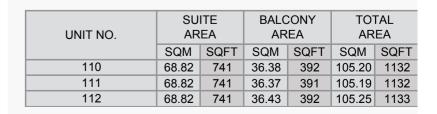


ı	UNIT NO.			SUITE AREA		BALCONY AREA		TOTAL AREA	
			SQM	SQFT	SQM	SQFT	SQM	SQFT	
211	212	311	68.83	741	6.85	74	75.68	815	
312			00.03	741	0.03	/4	7 3.00	013	
410	411	510	68.82	741	6.85	74	75.67	815	
511			00.02	741	0.00	/4	13.01	013	









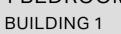


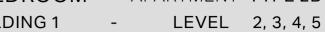


LEVEL 4

LEVEL 3

LEVEL 2



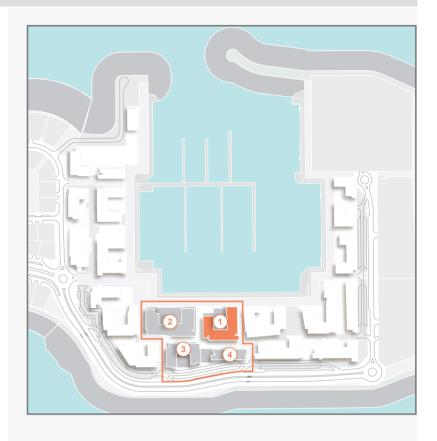




KITCHEN / DINING 2.4m X 3.2m

LIVING 4.2m X 4.9m

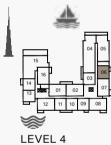
BALCONY 2.8m X 1.4m



ι	UNIT NO.		SUITE AREA		BALCONY AREA		TOTAL AREA	
		SQM	SQFT	SQM	SQFT	SQM	SQFT	
210	310		68.83	741	4.57	49	73.40	790
409	509		68.82	741	4.57	49	73.39	790
								H



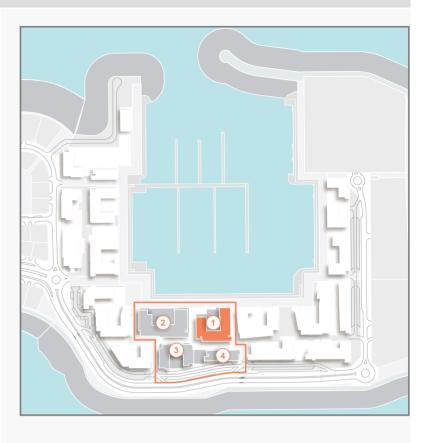








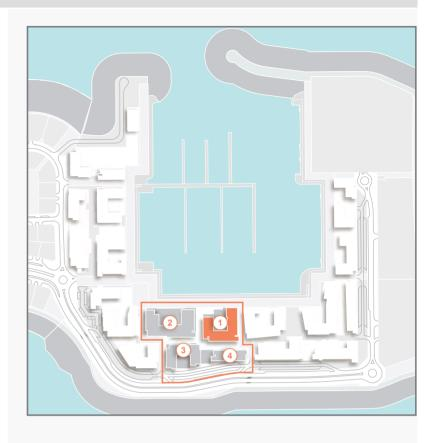


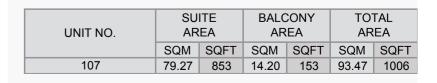


ι	UNIT NO.			SUITE AREA		BALCONY AREA		TOTAL AREA	
			SQM	SQFT	SQM	SQFT	SQM	SQFT	
207	207  307  406    506		79.27	853	4.57	49	83.84	902	
506			19.21	000	4.37	49	03.04	902	



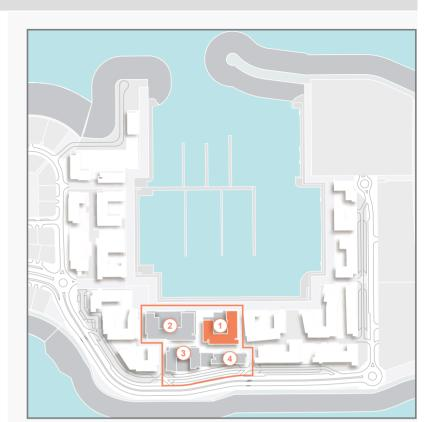


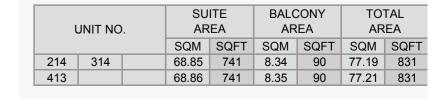
























LEVEL 3





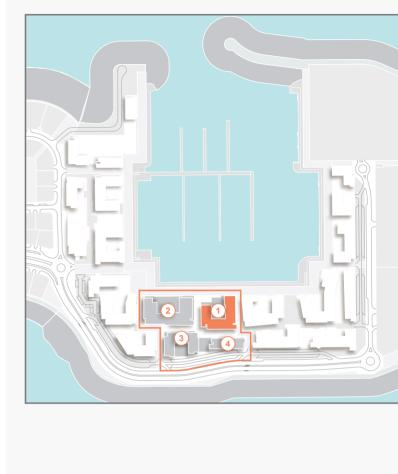




U	INIT NO		SUITE AREA		BALCONY AREA		TOTAL AREA	
			SQM	SQFT	SQM	SQFT	SQM	SQFT
101	201	301	104.41	1124	8.44	91	112.85	1215
401	501		104.41	1124	0.44	91	112.00	1213
102	202	302	104.19	1121	8.44	91	112.63	1212
402	502		104.19	1121	0.44	91	112.03	1212
108			104.32	1123	8.06	87	112.38	1210
208	308	407	104.32	1123	8.34	90	112.66	1213
507			104.32	1123	0.54	90	112.00	1213
216	316		104.21	1122	8.35	90	112.56	1212
218	318	416	104.61	1126	8.34	90	112.95	1216







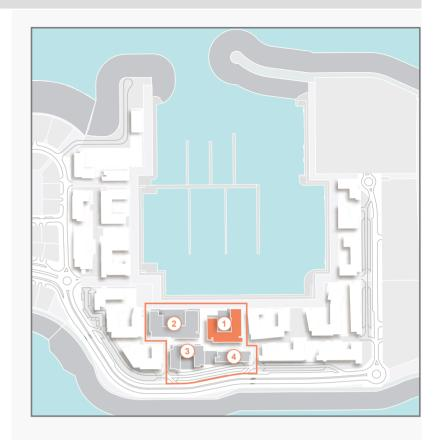
ι	UNIT NO.		SUITE AREA		BALCONY AREA		TOTAL AREA	
			SQM	SQFT	SQM	SQFT	SQM	SQFT
209	309	408	104.33	1123	8.34	90	112.67	1213
508			104.55	1123	0.54	30	112.07	1213
213	313	412	104.29	1123	8.34	90	112.63	1212
512			104.29	1123	0.54	90	112.03	1212









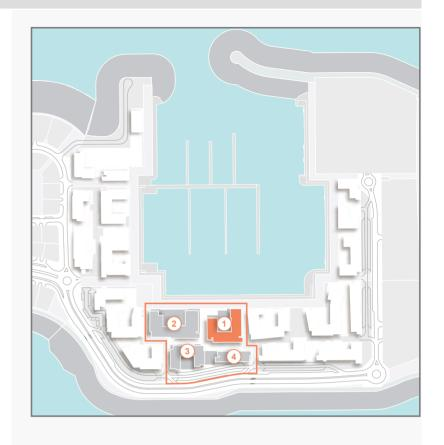




UNIT NO.	SUITE AREA		BALCONY AREA		TOTAL AREA	
	SQM	SQFT	SQM	SQFT	SQM	SQFT
109	104.34	1123	53.91	580	158.25	1703



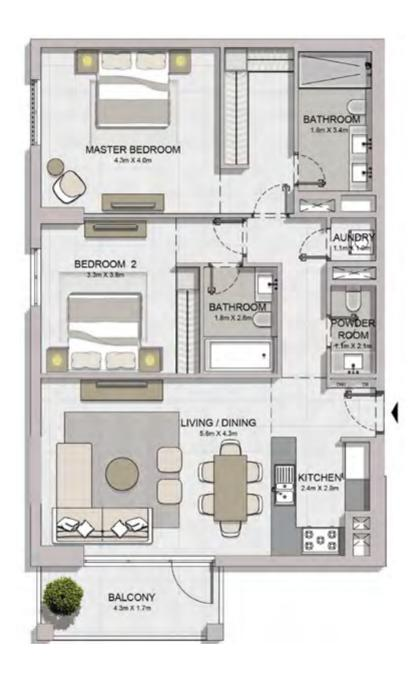


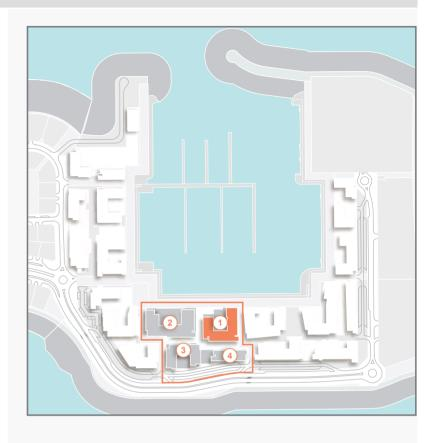




UNIT NO.	SUITE AREA		BALC AR		TOTAL AREA	
	SQM	SQFT	SQM	SQFT	SQM	SQFT
113	104.29	1123	33.49	360	137.78	1483



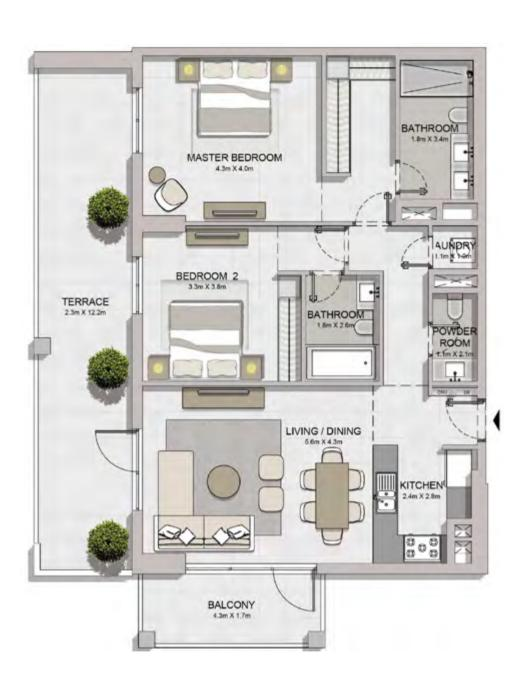


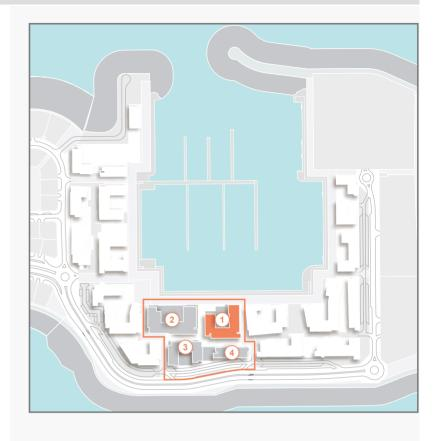


UNIT NO.	SUITE AREA		BALC	CONY	TOTAL AREA	
	SQM	SQFT	SQM	SQFT	SQM	SQFT
113	104.29	1123	33.49	360	137.78	1483







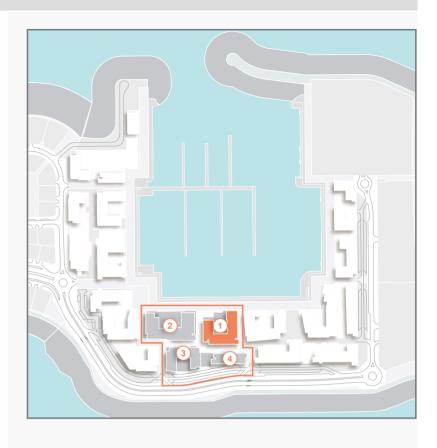


	SUITE AREA		BALCONY AREA		TOTAL	
UNIT NO.					AREA	
	SQM	SQFT	SQM	SQFT	SQM	SQFT
114	104.23	1122	39.34	423	143.57	1545







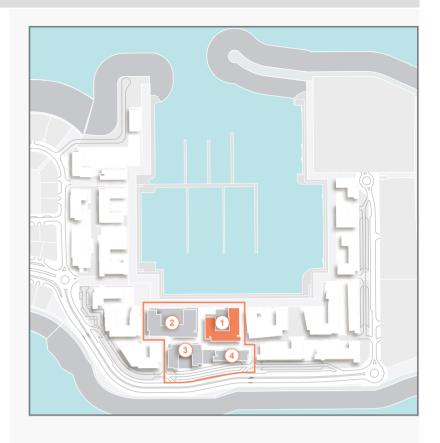


UNIT NO.	SUITE AREA		BALCONY AREA		TOTAL AREA	
	SQM	SQFT	SQM	SQFT	SQM	SQFT
115	118.27	1273	12.13	131	130.40	1404





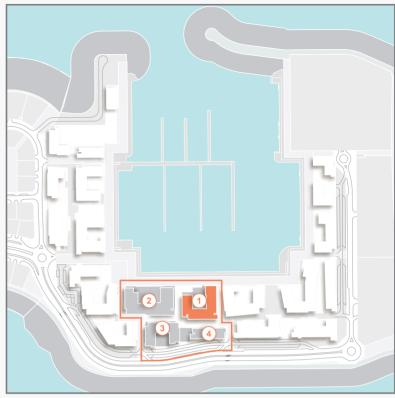




	UNIT NO.		SUITE AREA		BALC AR		TOTAL AREA		
			SQM	SQFT	SQM	SQFT	SQM	SQFT	
	205	305		160.37	1726	18.00	194	178.37	1920







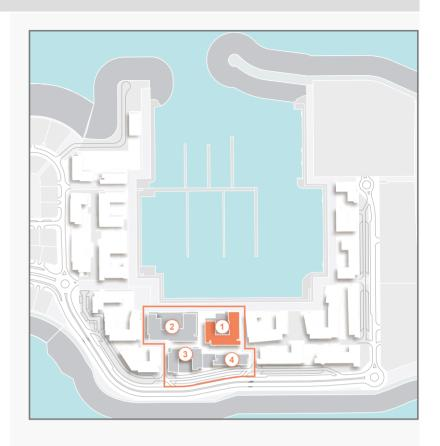
UNIT NO.	SUITE AREA		BALC AR		TOTAL AREA	
	SQM	SQFT	SQM	SQFT	SQM	SQFT
105	160.36	1726	47.77	514	208.13	2240









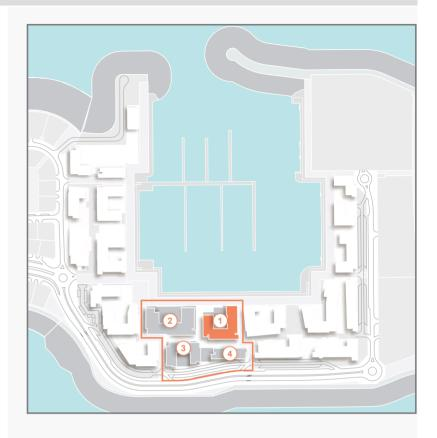


SQM SQFT SQM SQFT	SQM SQFT
206 306 159.85 1721 18.00 194	177.85 1914
405   159.64 1718 18.00 194	177.64 1912



LEVEL 3





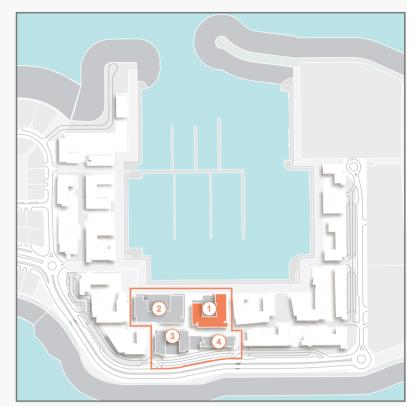
UNIT NO.	SUITE AREA		BALC AR		TOTAL AREA	
	SQM	SQFT	SQM	SQFT	SQM	SQFT
106	159.85	1721	102.66	1105	262.51	2826







BATHROOM





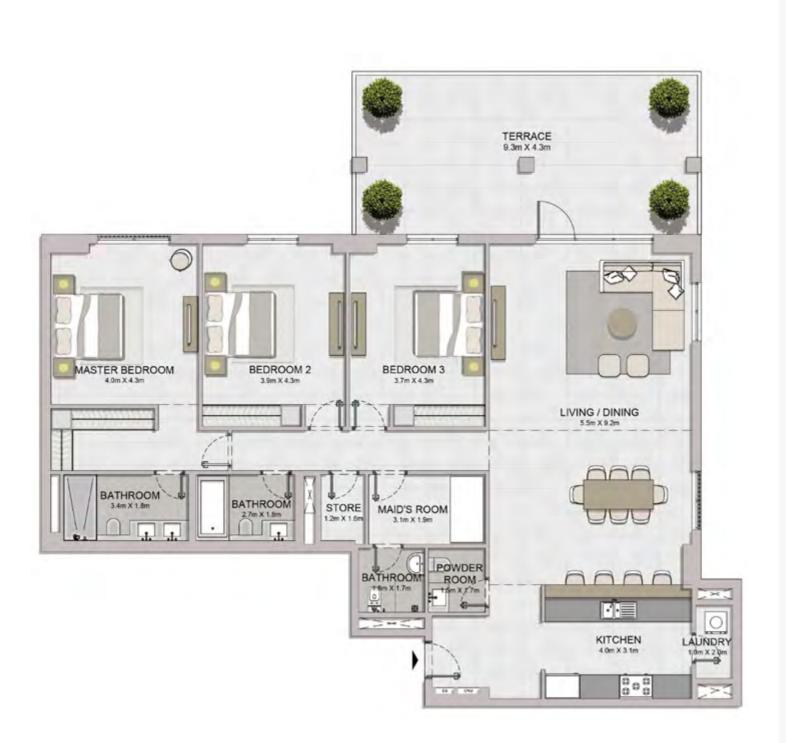
	UNIT NO.		SUITE AREA		BALCONY AREA		TOTAL AREA				
ı											
ı			SQM	SQFT	SQM	SQFT	SQM	SQFT			
	217	317		184.40	1985	20.45	220	204.85	2205		

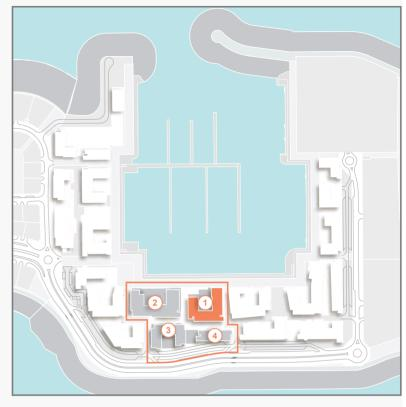


AAAA

KITCHEN 4.0m X 3.1m

000



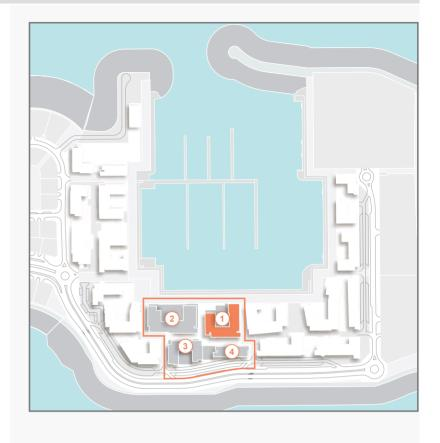




UNIT NO.	SUITE AREA		BALC AR		TOTAL AREA	
	SQM	SQFT	SQM	SQFT	SQM	SQFT
116	184.40	1985	42.41	456	226.81	2441










	SUITE		BALCONY		TOTAL	
UNIT NO.	AR	EA	AREA		AREA	
	SQM	SQFT	SQM	SQFT	SQM	SQFT
415	224.27	2414	74.29	800	298.56	3214





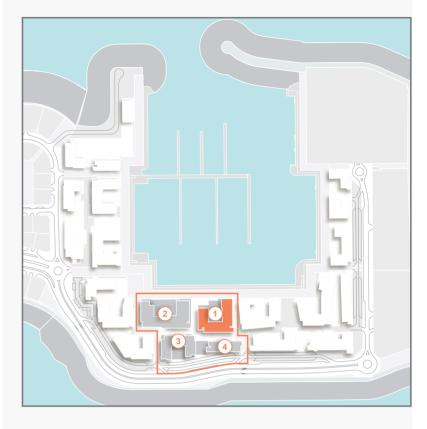


UNIT NO.	SUITE AREA		BALC AR		TOTAL AREA	
	SQM	SQFT	SQM	SQFT	SQM	SQFT
404	228.96	2465	25.16	271	254.12	2735









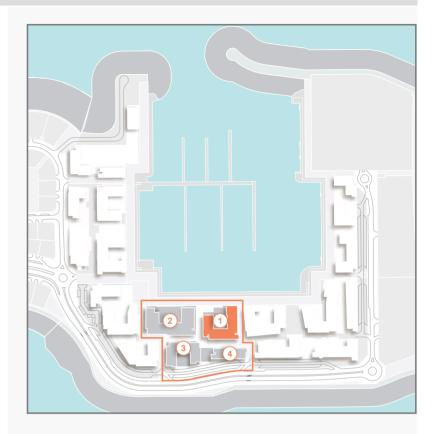
UNIT NO.	SUI AR		BALC AR		TOTAL AREA	
	SQM	SQFT	SQM	SQFT	SQM	SQFT
515	230.33	2479	75.44	812	305.77	3291







Lower Level



UNIT NO.	SUITE AREA		BALCONY AREA		TOTAL AREA	
	SQM	SQFT	SQM	SQFT	SQM	SQFT
505	595.54	6410	230.88	2485	826.42	8896





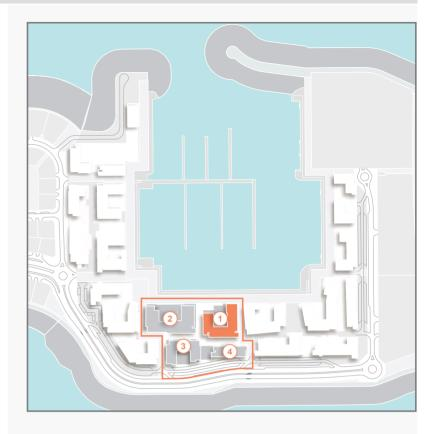


**Upper Level** 









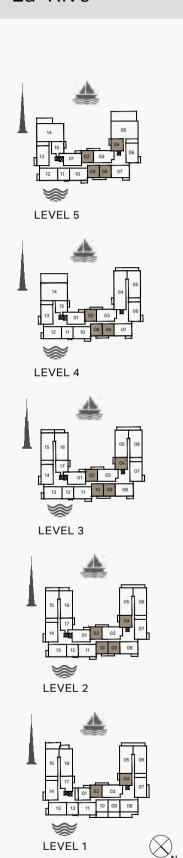
UNIT NO.	SUITE AREA		BALC AR		TOTAL AREA	
	SQM	SQFT	SQM	SQFT	SQM	SQFT
505	595.54	6410	230.88	2485	826.42	8896











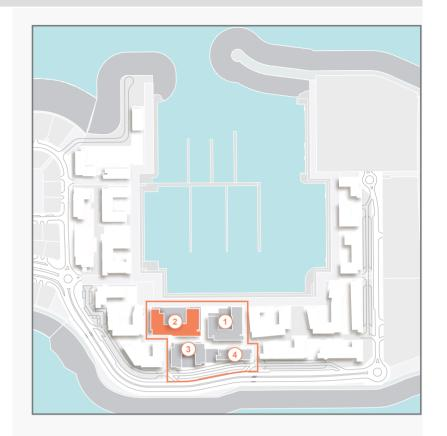




UNIT NO.			SUITE AREA		BALCONY AREA		TOTAL AREA	
			SQM	SQFT	SQM	SQFT	SQM	SQFT
102	202	302	68.88	741	7.17	77	76.05	819
402	502						70.00	
104	204	304	69.03	743	7.08	76	76.11	819
209	210	309						
310	408	409	68.83	741	7.17	77	76.00	818
508	509							
504			69.00	743	7.08	76	76.08	819





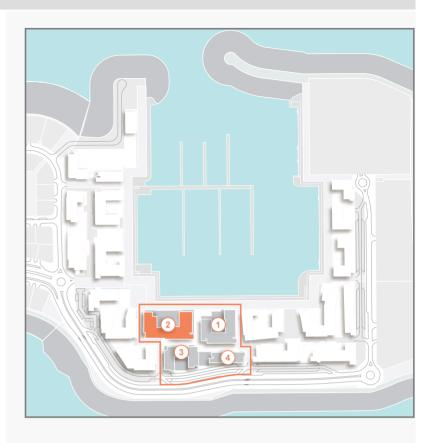


UNIT NO.	SUITE AREA		BALCONY AREA		TOTAL AREA	
	SQM	SQFT	SQM	SQFT	SQM	SQFT
109	68.83	741	32.34	348	101.17	1089
110	68.83	741	32.29	348	101.12	1088







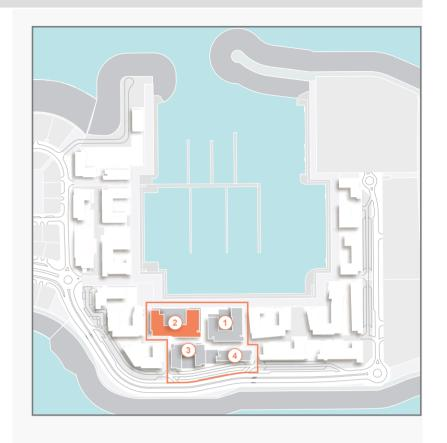


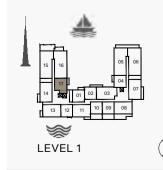


UNIT NO.	SUITE AREA		BALCONY AREA		TOTAL AREA	
	SQM	SQFT	SQM	SQFT	SQM	SQFT
101	68.83	741	8.39	90	77.22	831



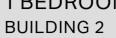




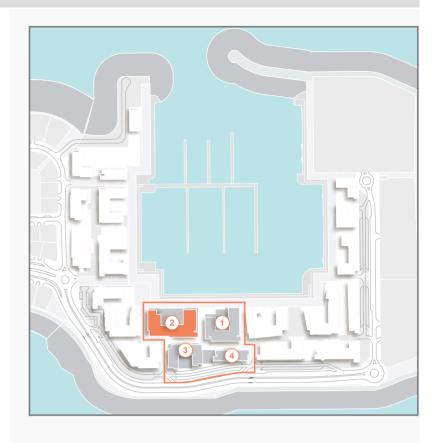


UNIT NO.	SUITE AREA		BALCONY AREA		TOTAL AREA	
	SQM	SQFT	SQM	SQFT	SQM	SQFT
117	81.15	873	7.08	76	88.23	950









ι	UNIT NO.		SUITE AREA		BALCONY AREA		TOTAL AREA	
		SQM	SQFT	SQM	SQFT	SQM	SQFT	
217	317		73.52	791	7.08	76	80.60	868
415	515		73.53	791	7.08	76	80.61	868

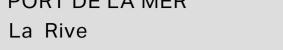


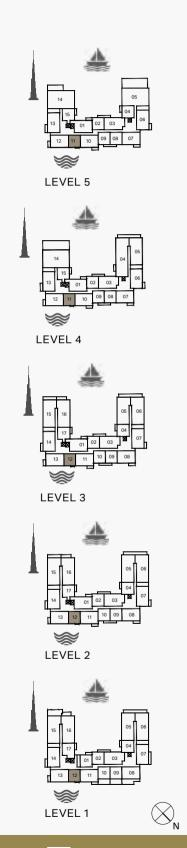
LEVEL 4

LEVEL 3

LEVEL 2

BALCONY





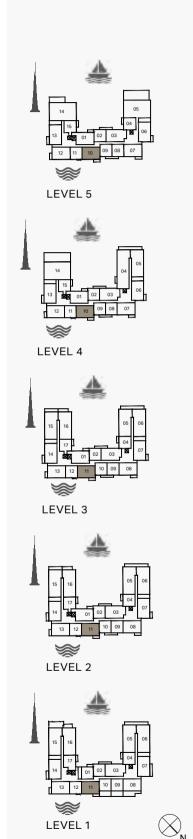




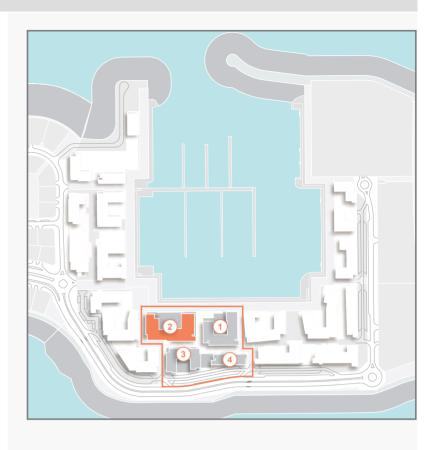
ι	UNIT NO.			SUITE AREA		BALCONY AREA		TOTAL AREA	
			SQM	SQFT	SQM	SQFT	SQM	SQFT	
112	212	312	68.83	68.83 741	1.47	16	70.30	757	
411	511		00.03	741	1.47	10	70.50	757	







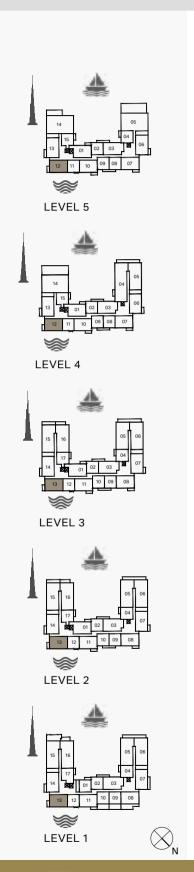




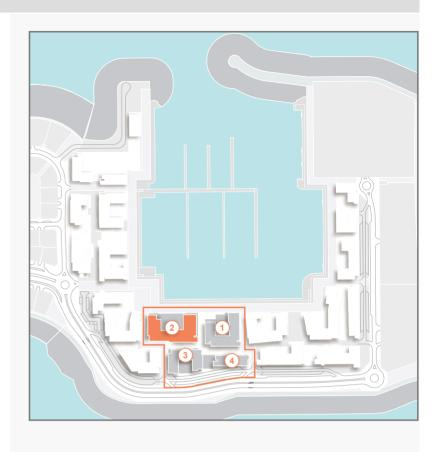
l	JNIT NO		SUITE AREA		BALCONY AREA		TOTAL AREA	
			SQM	SQFT	SQM	SQFT	SQM	SQFT
111			104.24	1122	8.30	89	112.54	1211
211	311	410	104.24	1122	8.44	91	112.68	1213
510			104.24	1122	0.44	91	112.00	1213







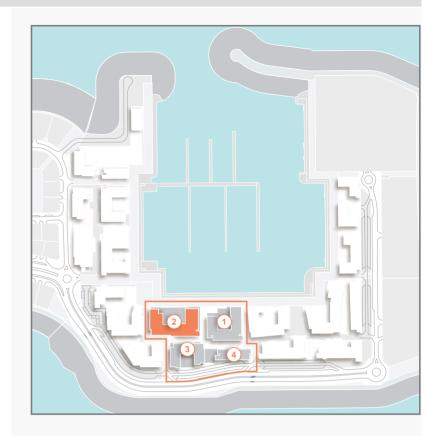




	UNIT NO	).	SU AR		BALCONY AREA		TOTAL AREA	
			SQM	SQFT	SQM	SQFT	SQM	SQFT
113	213	313	104 20	1122	7 07	86	112.26	1208
412	512		7	1123	1.91	00	112.20	1200









UNIT NO.	SU AR		BALC AR		TOTAL AREA	
	SQM	SQFT	SQM	SQFT	SQM	SQFT
108	104.30	1123	40.11	432	144.41	1554





LEVEL 3

LEVEL 2



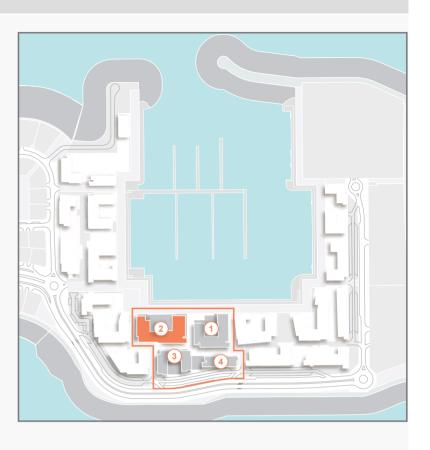


ι	UNIT NO.			SUITE AREA		BALCONY AREA		TOTAL AREA	
			SQM	SQFT	SQM	SQFT	SQM	SQFT	
208	308	407	104.29	1123	8.63	93	112.92	1215	
507		104.30	1123	8.63	93	112.93	1215		










l	UNIT NO.			SUITE AREA		BALCONY AREA		TOTAL AREA	
			SQM	SQFT	SQM	SQFT	SQM	SQF1	
207	307	506	114.79	1235.6	7.97	86	122.76	1321.	
406			114.78	1236	7.97	86	122.75	1321	







	SUITE AREA		BALCONY AREA		TOTAL	
UNIT NO.					AREA	
	SQM	SQFT	SQM	SQFT	SQM	SQFT
107	114.79	1236	16.08	173	130.87	1409







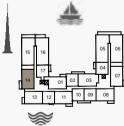
LEVEL 5



LEVEL 4

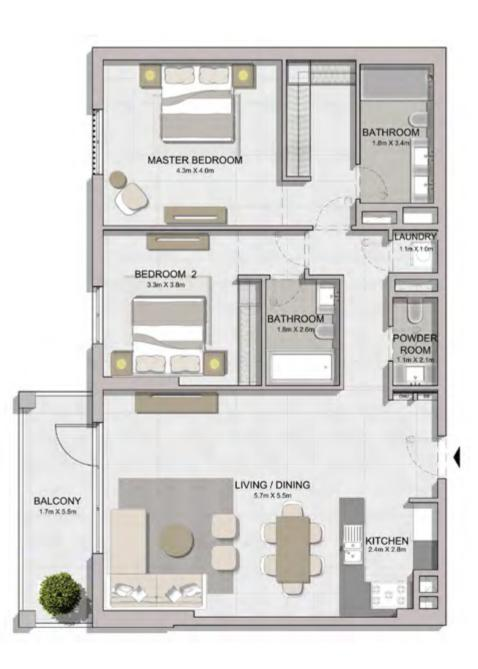


LEVEL 3



LEVEL 2







ι	UNIT NO.			SUITE AREA		BALCONY AREA		TOTAL AREA	
			SQM	SQFT	SQM	SQFT	SQM	SQFT	
114	214	314	114.68	1224	10.59	114	125.27	1348	
413	513		114.00	1234	10.59	114	123.21		





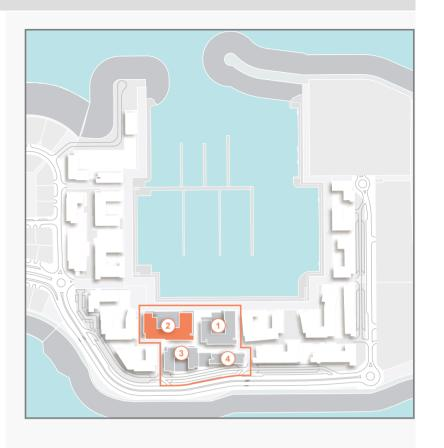








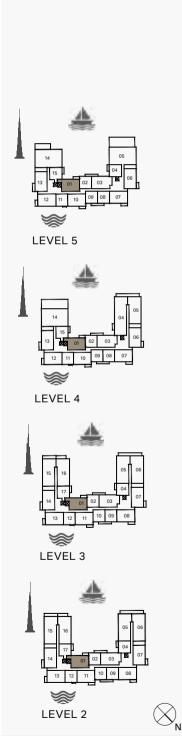




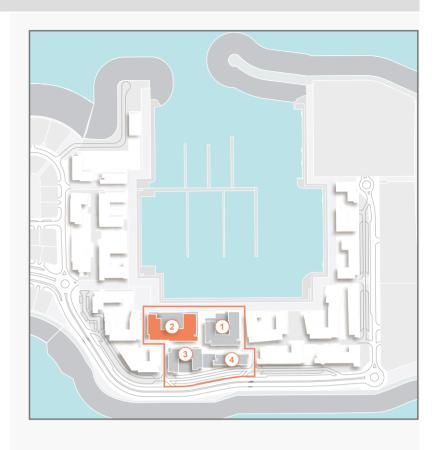
ι	UNIT NO.			SUITE AREA		BALCONY AREA		TOTAL AREA	
			SQM	SQFT	SQM	SQFT	SQM	SQFT	
103	203	303	115.15	1220	7.01	75	122 16	1315	
403	503		115.15	1239	7.01	75	122.10		





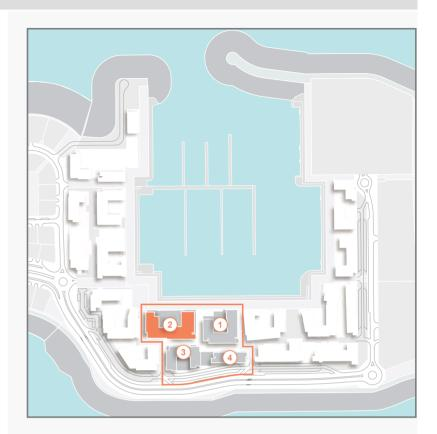






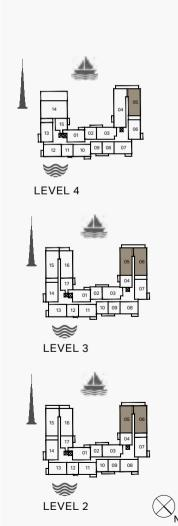
	UNIT NO.			SUITE AREA		BALCONY AREA		TOTAL AREA	
				SQM	SQFT	SQM	SQFT	SQM	SQFT
2	201	301	401	111.84	1204	8.39	90	120.23	1294
į	501		111.04	1204	0.59	90	120.23	1294	



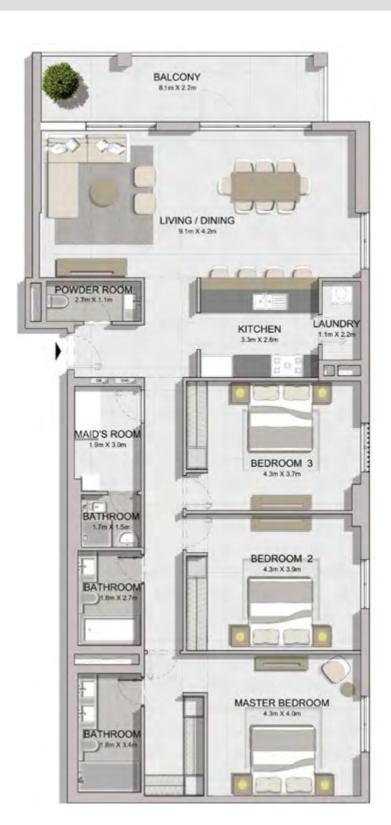


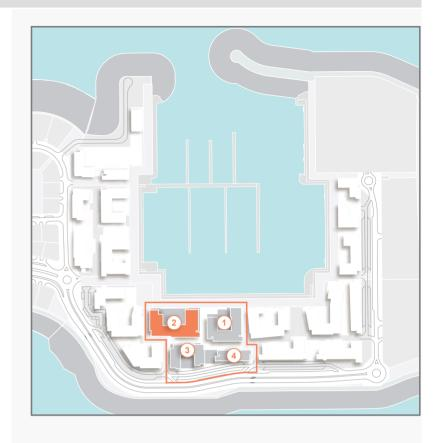
l	UNIT NO.			SUITE AREA		BALCONY AREA		TOTAL AREA	
			SQM	SQFT	SQM	SQFT	SQM	SQFT	
205	305		165.41	1780	18.83	203	184.24	1983	
206 306 405		165.82	1785	18.83	203	184.65	1988		









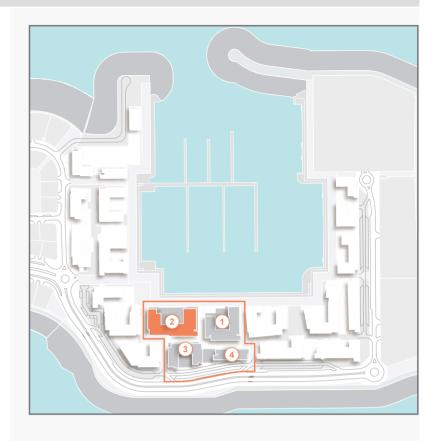


UNIT NO.	SUITE AREA		BALCONY AREA		TOTAL AREA	
	SQM	SQFT	SQM	SQFT	SQM	SQFT
105	165.41	1780	20.27	218	185.68	1999
106	165.82	1785	20.27	218	186.09	2003









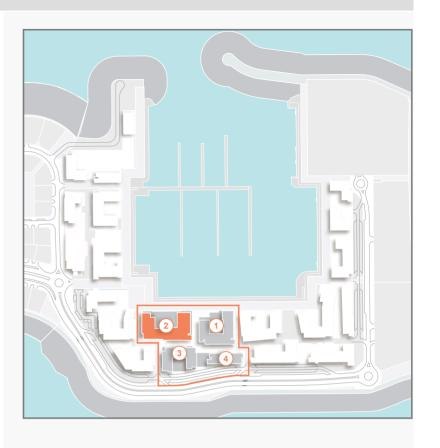
UNIT NO.		SUITE AREA		BALC AR		TOTAL AREA		
			SQM	SQFT	SQM	SQFT	SQM	SQFT
215	315		165.82	1785	21.55	232	187.37	2017



LEVEL 3

LEVEL 2





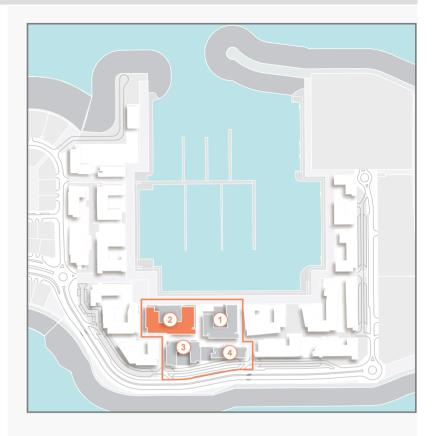
UNIT NO.	SUITE AREA		BALC AR		TOTAL AREA	
	SQM	SQFT	SQM	SQFT	SQM	SQFT
115	165.82	1785	43.47	468	209.29	2253







BALCONY 6.9m X 2.1m



	UNIT NO.		SUITE AREA		BALCONY AREA		TOTAL AREA		
			SQM	SQFT	SQM	SQFT	SQM	SQFT	
	216	316		165.42	1781	16.10	173	181.52	1954

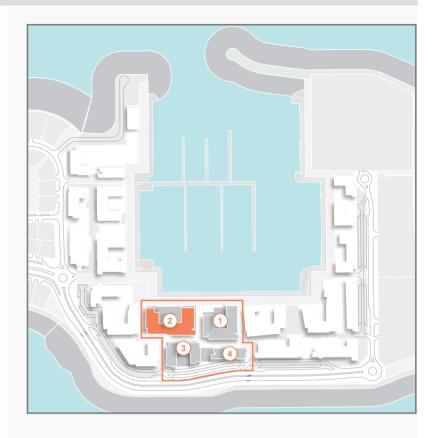


LEVEL 3

LEVEL 2

LAUNDRY 1.1m X 2.2m



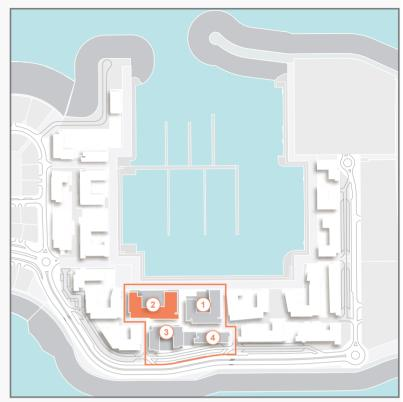


UNIT NO.	SUITE AREA		BALCONY AREA		TOTAL AREA	
	SQM	SQFT	SQM	SQFT	SQM	SQFT
116	165.42	1781	17.26	186	182.68	1966







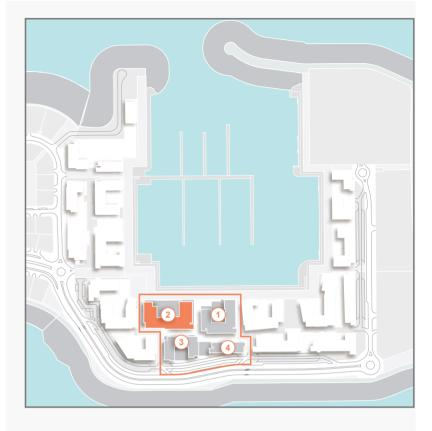




	SUITE AREA		BALCONY AREA		TOTAL	
UNIT NO.					AREA	
	SQM	SQFT	SQM	SQFT	SQM	SQFT
514	232.62	2504	43.20	465	275.82	2969





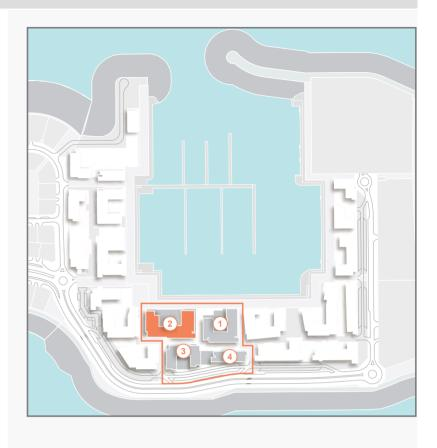


UNIT NO.	SUITE AREA		BALCONY AREA		TOTAL AREA	
	SQM	SQFT	SQM	SQFT	SQM	SQFT
414	232.62	2504	126.57	1362	359.19	3866







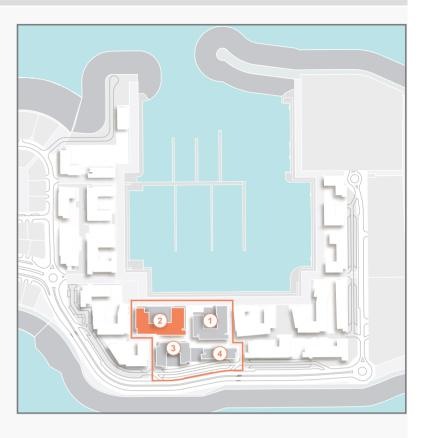


UNIT NO.	SUITE AREA		BALCONY AREA		TOTAL AREA	
	SQM	SQFT	SQM	SQFT	SQM	SQFT
404	234.03	2519	25.91	279	259.94	2798

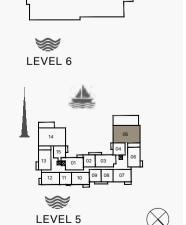




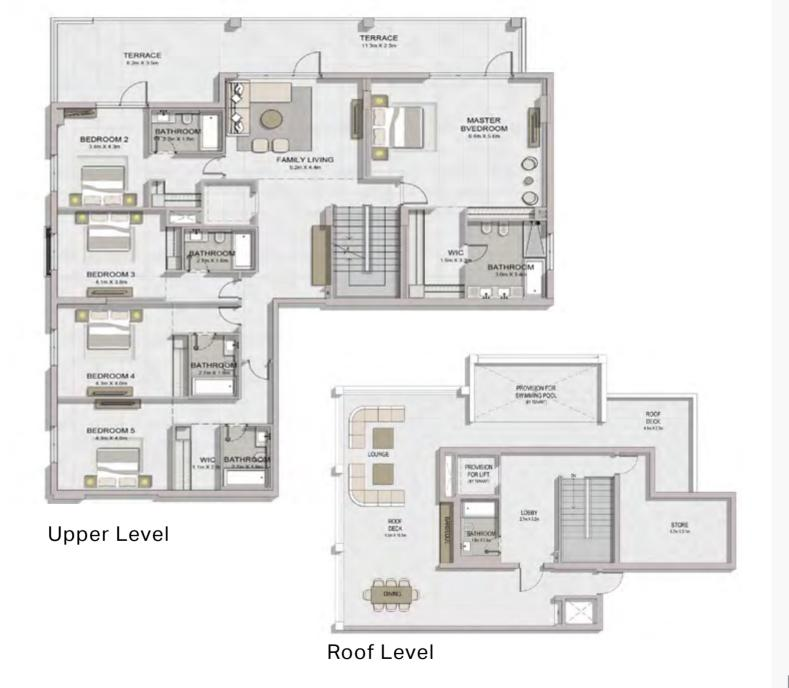


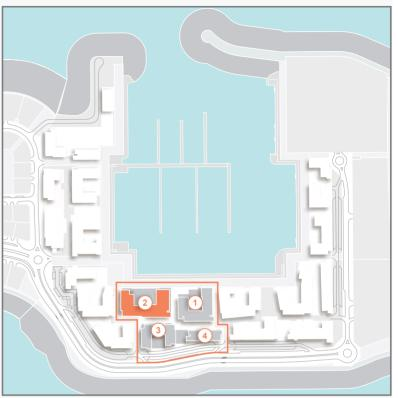


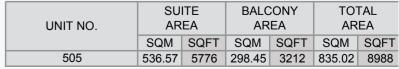
UNIT NO.	SUITE AREA		BALCONY AREA		TOTAL AREA	
	SQM	SQFT	SQM	SQFT	SQM	SQFT
505	536.57	5776	298.45	3212	835.02	8988













LEVEL 6

LEVEL 5