GREN SQUARE

FLOOR PLANS

PARK RIDGE BY

EMAAR

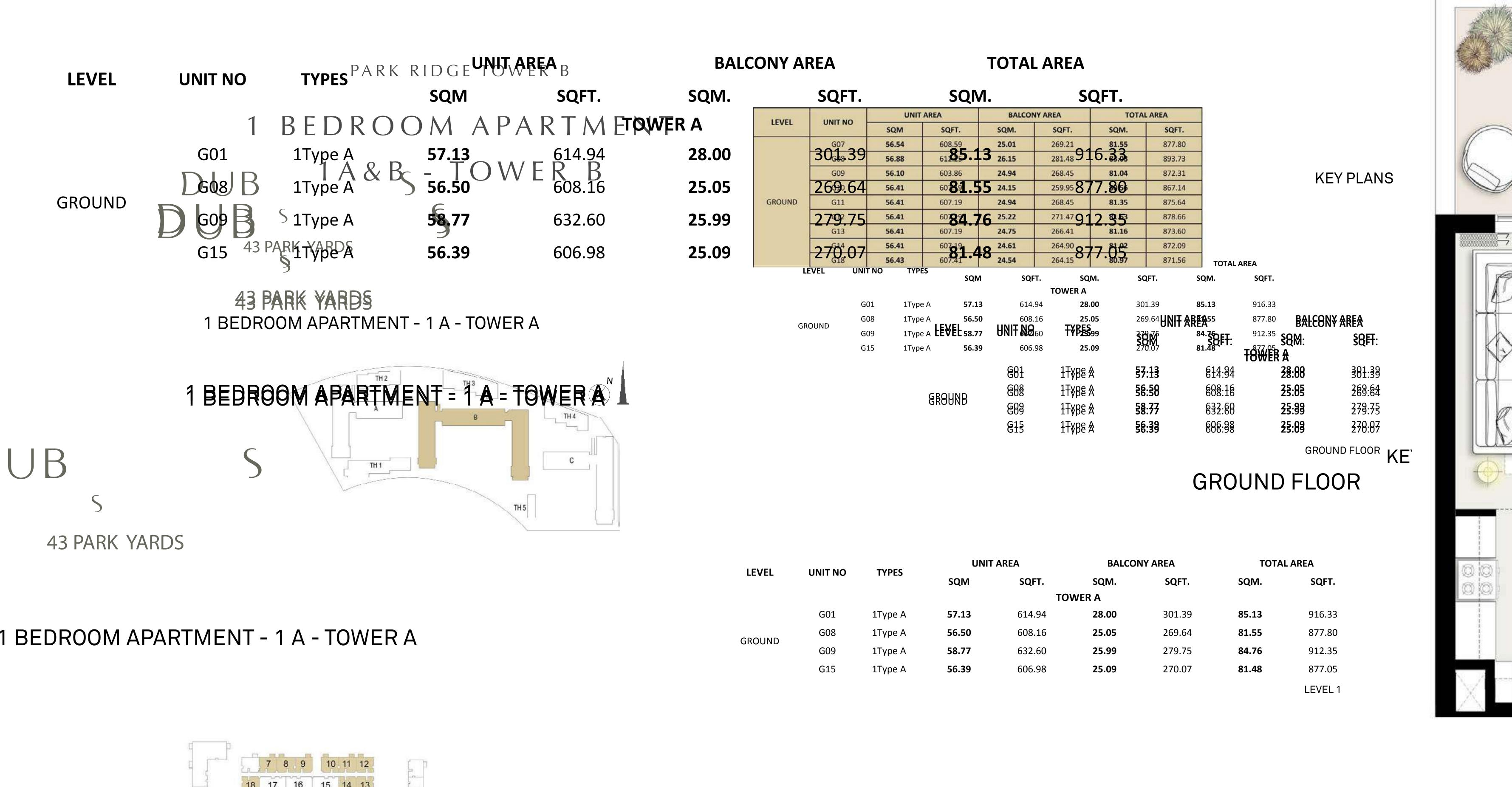
DUBAIHILLS ESTATE

GREEN SQUARE

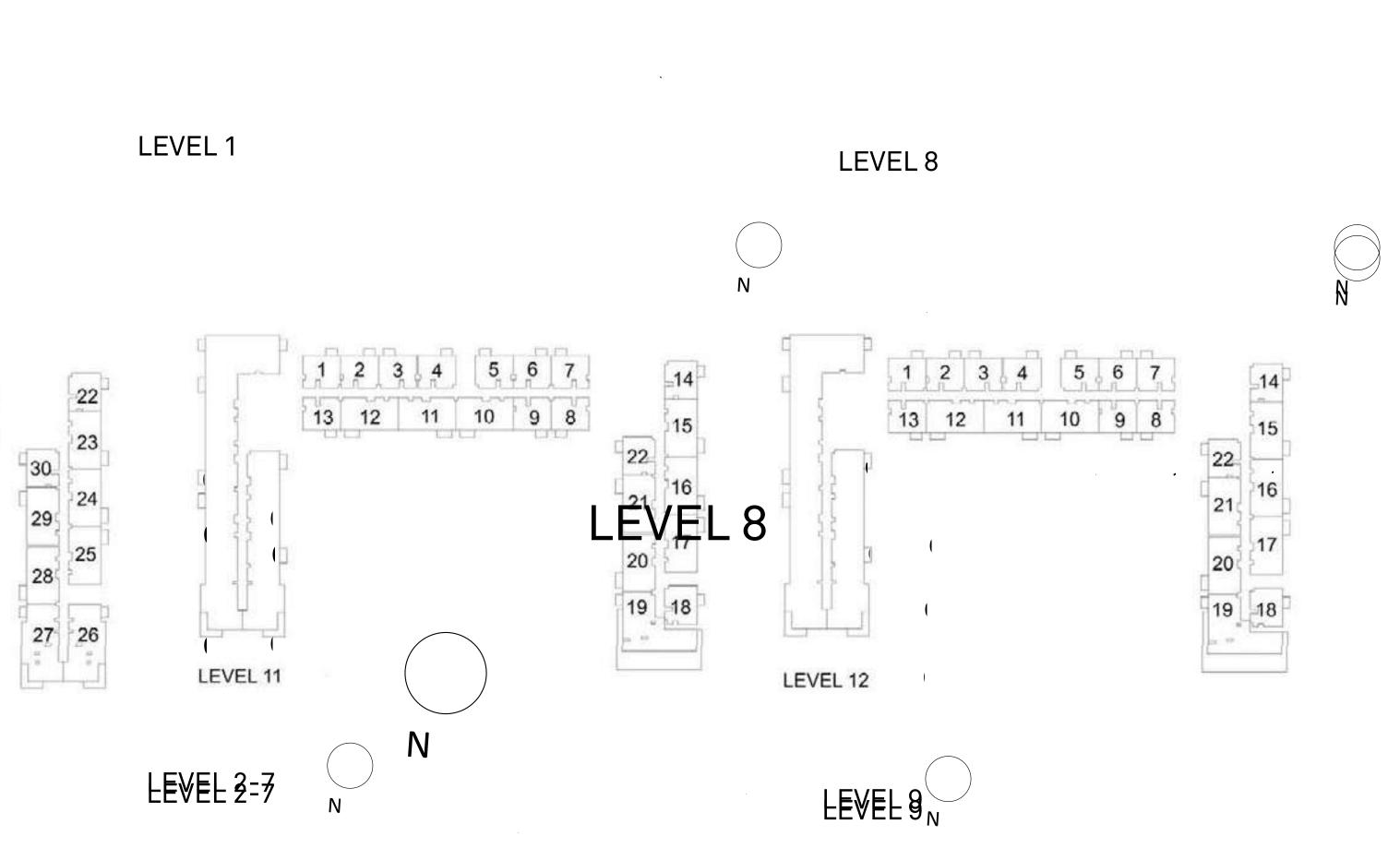
LEVEL 2-7

GROUND LEVEL

LEVEL 1







FLOOR PLAN 1. All dimensions are in imperial and metric, and measured from finish to finish excluding construction tolerances. 2. All materials, dimensions, and drawings are approximate only. 3. Information is subject to change without notice, at developer's absolute discretion. 4. Actual area may vary from the stated area. 5. Drawings not to scale. 6. All images used are for illustrative purposes only and do not represent the actual size, features, specifications, fittings, and furnishings. 7. The developer reserves the right to make revisions / alterations, at it's absolute discretion, without any liability whatsoever.

LEVEL 9

PARK RIDGE BY

ENARAR

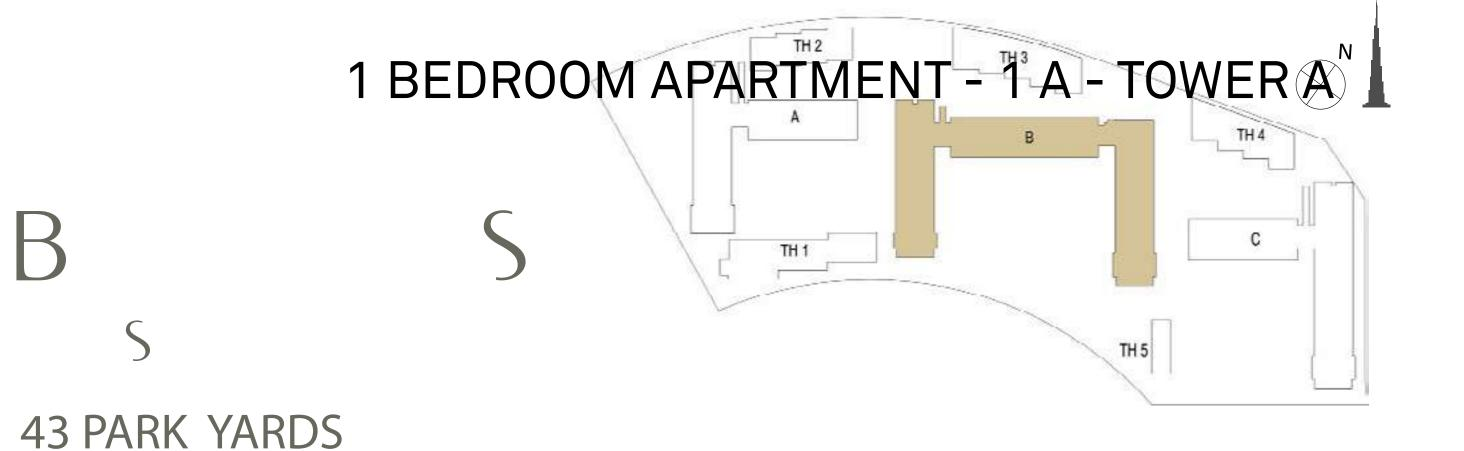
GREEN SQUARE

PARK RIDGE TOWER B

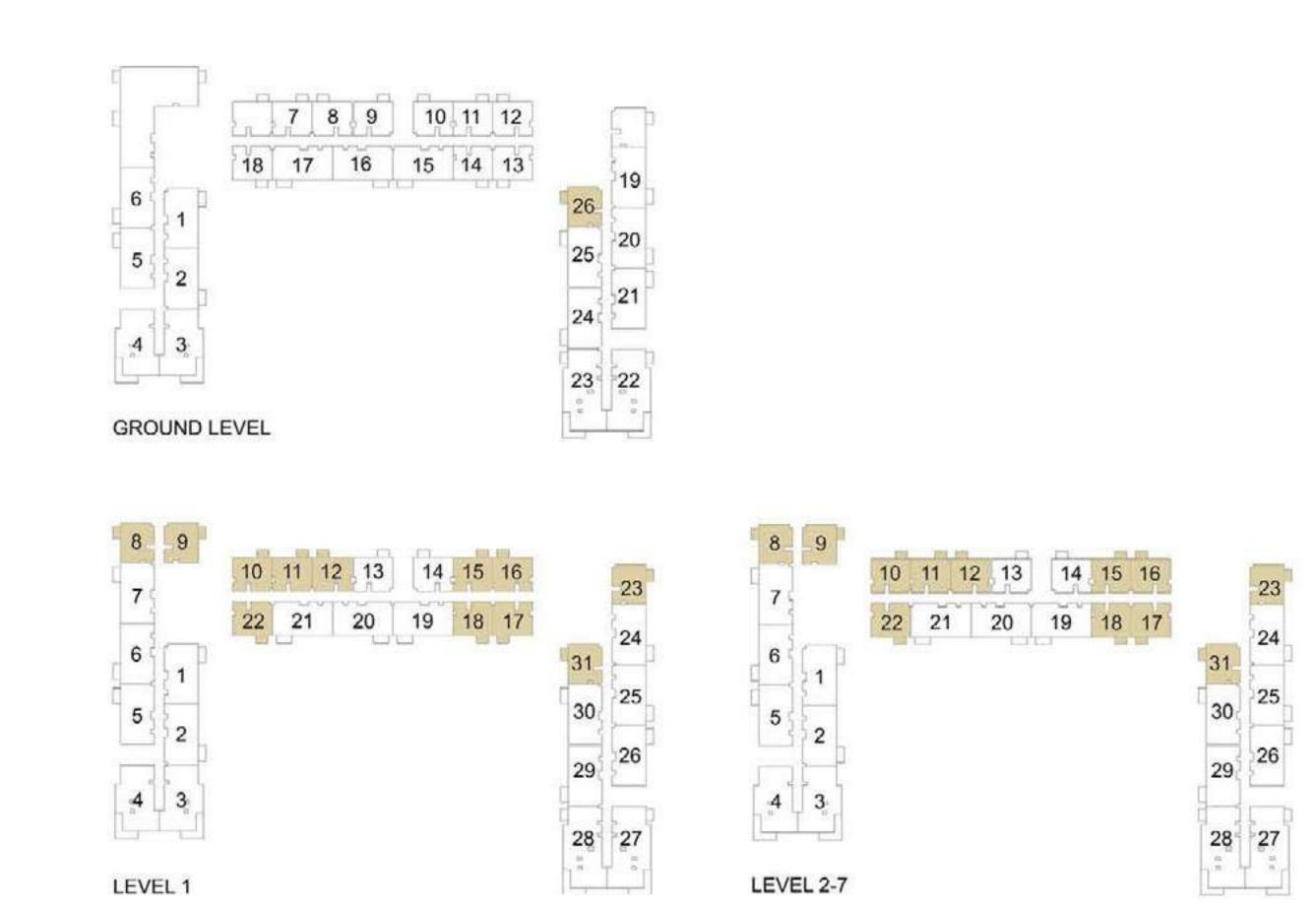


DUB 1C - STOWER B
DUB 5
43 PARK YARDS

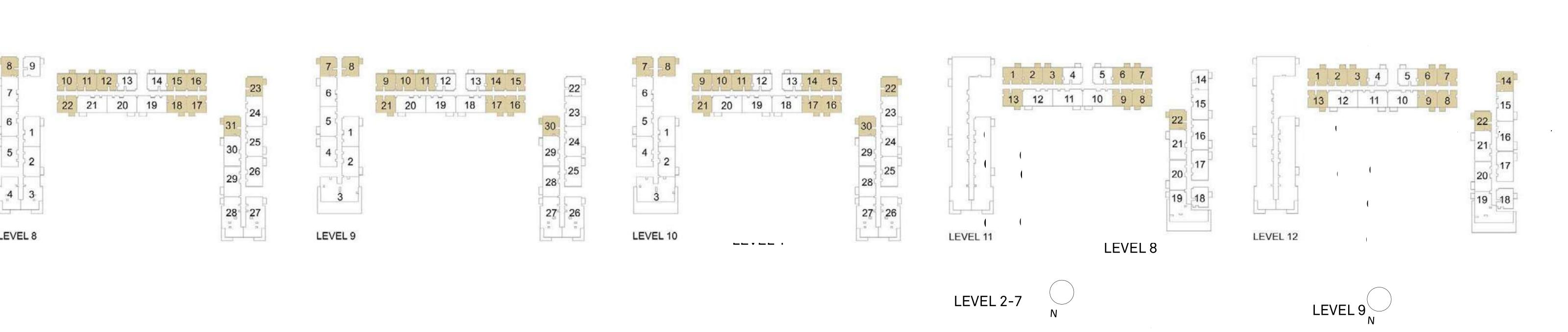
43 PARK YARDS 1 BEDROOM APARTMENT - 1 A - TOWER A

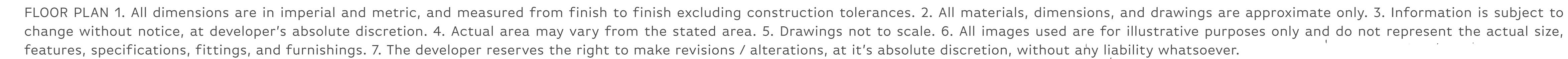


1 BEDROOM APARTMENT - 1 A - TOWER A











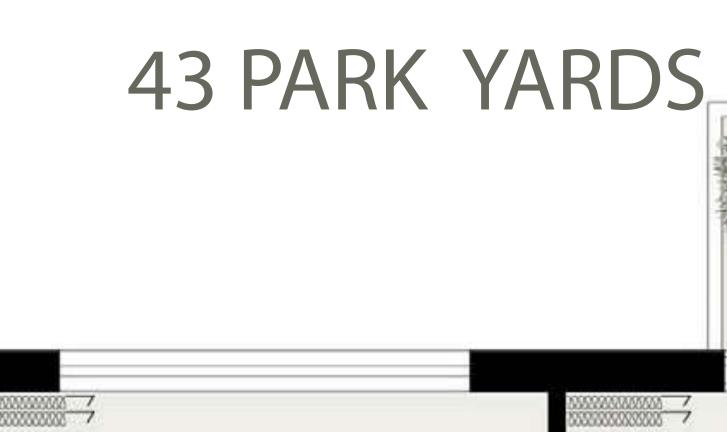


PARK RIDGE TOWER B

1 BEDROOM APARTMENT

1C - TOWER B

1 BEDROOM APARTMENT - 1 A - TOWER A



BALCONY

BEDROOM APARTMENT - 1 4260 x 4010 MASTER BEDROOM 3600 x 3910

OWERA

25.09

279.75 270.07

> **TOTAL AREA** 916.33

> 877.80 912.35

1 BEDROOM APARTMENT - 1 A - TOWER A

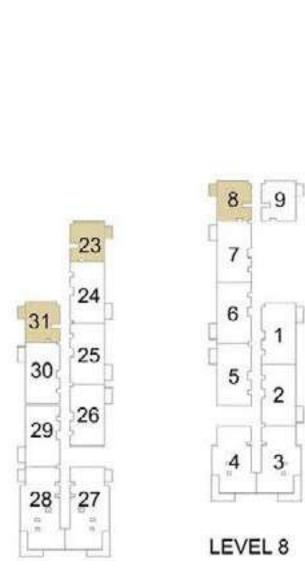
LEVEL 1

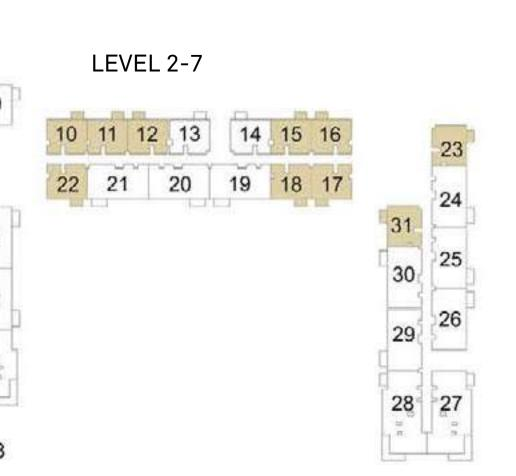
43 PARK YARDS

43 PARK YARDS

5	7 8		0 11 12			
-	18 17	16 15	14 13	19_		
551		77.19184		26		
5]				25 20		
3 2				21		
1 3 3				24		
				23 22		
ROUND LE	EVEL					
	e d'ambre					
9		ra ra			8 9	NA. 200 AND
my living	10 11 12	2 13 14	4 15 16	23		10 11 12
	The second	20 19	18 17	5	7 5	22 21
· c	22 21	20	THE RESERVE AND ADDRESS OF THE PERSON NAMED IN	21	9	
1	22 21	20 10	10 10	31 24	6 1	

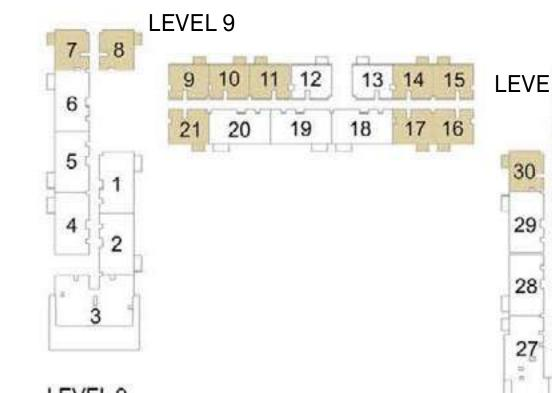
10	11	12	13	14	15	16		23
22	21	1	20	19	18	17	ref - th	24
							31	25
							30	-
							29	26

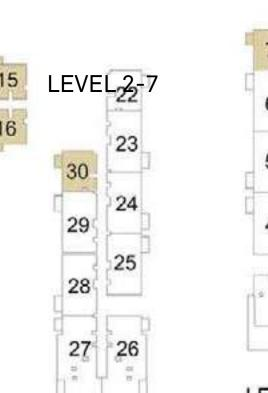


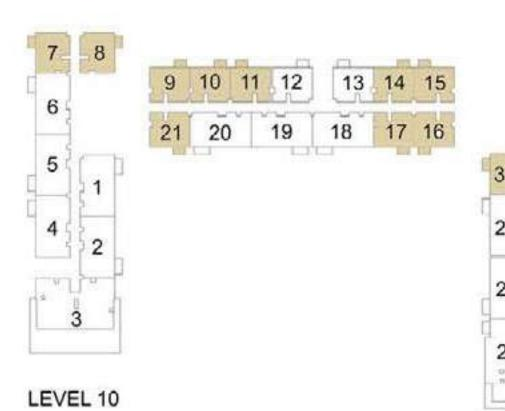


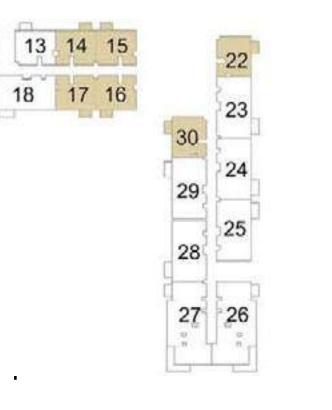
606.12

3.99 N 42.95

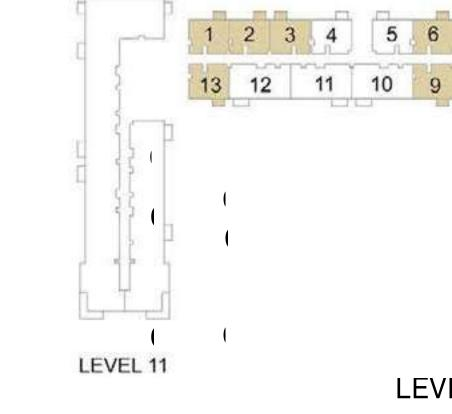


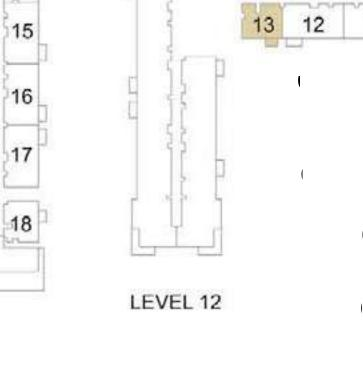






BATHROOM 2600 x 1650

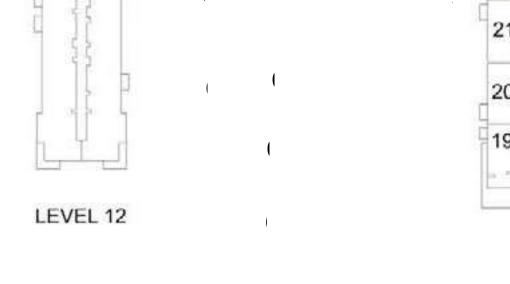




KITCHEN/DINING

4260 x 2800







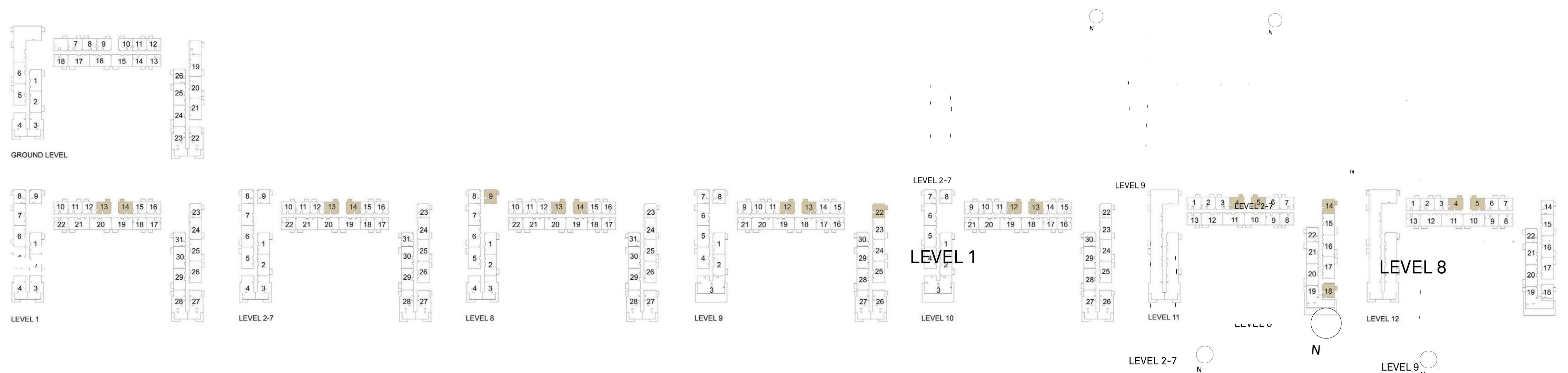


FLOOR PLAN 1. All dimensions are in imperial and metric, and measured from finish to finish excluding construction tolerances. 2. All materials, dimensions, and drawings are approximate only. 3. Information is subject to change without notice, at developer's absolute discretion. 4. Actual area may vary from the stated area. 5. Drawings not to scale. 6. All images used are for illustrative purposes only and do not represent the actual size, features, specifications, fittings, and furnishings. 7. The developer reserves the right to make revisions / alterations, at it's absolute discretion, without any liability whatsoever.

BALCONY AREA



PARK RIDGE TOWER B UNIT AREA **BALCONY AREA TOTAL AREA BALCONY LEVEL UNIT NO TYPES** SQFT. TOTAL AREA **UNIT AREA** BEDROOM APARTMENT SQM. SQFT. SQM SQFT. 614.94 56.41 **KEY PLANS** DUB G08 608.16 56.50 **⊉**Type A 652.51 1Type A 58.77 632.60 43 PARK YARDS 5 G15 LIVING 4260 x 4010 1Type A 56.39 606.98 43 PARK YARDS MASTER BEDROOM 3600 x 3910 1 BEDROOM APARTMENT - 1 A - TOWER A 301.39 1 BEDROOM APARTMENT - 1 A - TOWER A 646.81 269.64 56.41 25.99 279.75 GROUND FLOOR KE' GROUND FLO KITCHEN/DINING 4260 x 2800 BATHROOM 43 PARK YARDS **TOTAL AREA** 916.33 877.80 1 BEDROOM APARTMENT - 1 A - TOWER A LEVEL 1 LEVEL 8




FLOOR PLAN 1. All dimensions are in imperial and metric, and measured from finish to finish excluding construction tolerances. 2. All materials, dimensions, and drawings are approximate only. 3. Information is subject to change without notice, at developer's absolute discretion. 4. Actual area may vary from the stated area. 5. Drawings not to scale. 6. All images used are for illustrative purposes only and do not represent the actual size, features, specifications, fittings, and furnishings. 7. The developer reserves the right to make revisions / alterations, at it's absolute discretion, without any liability whatsoever.

PARK RIDGE BY

EMAAR

LEVEL 2-7



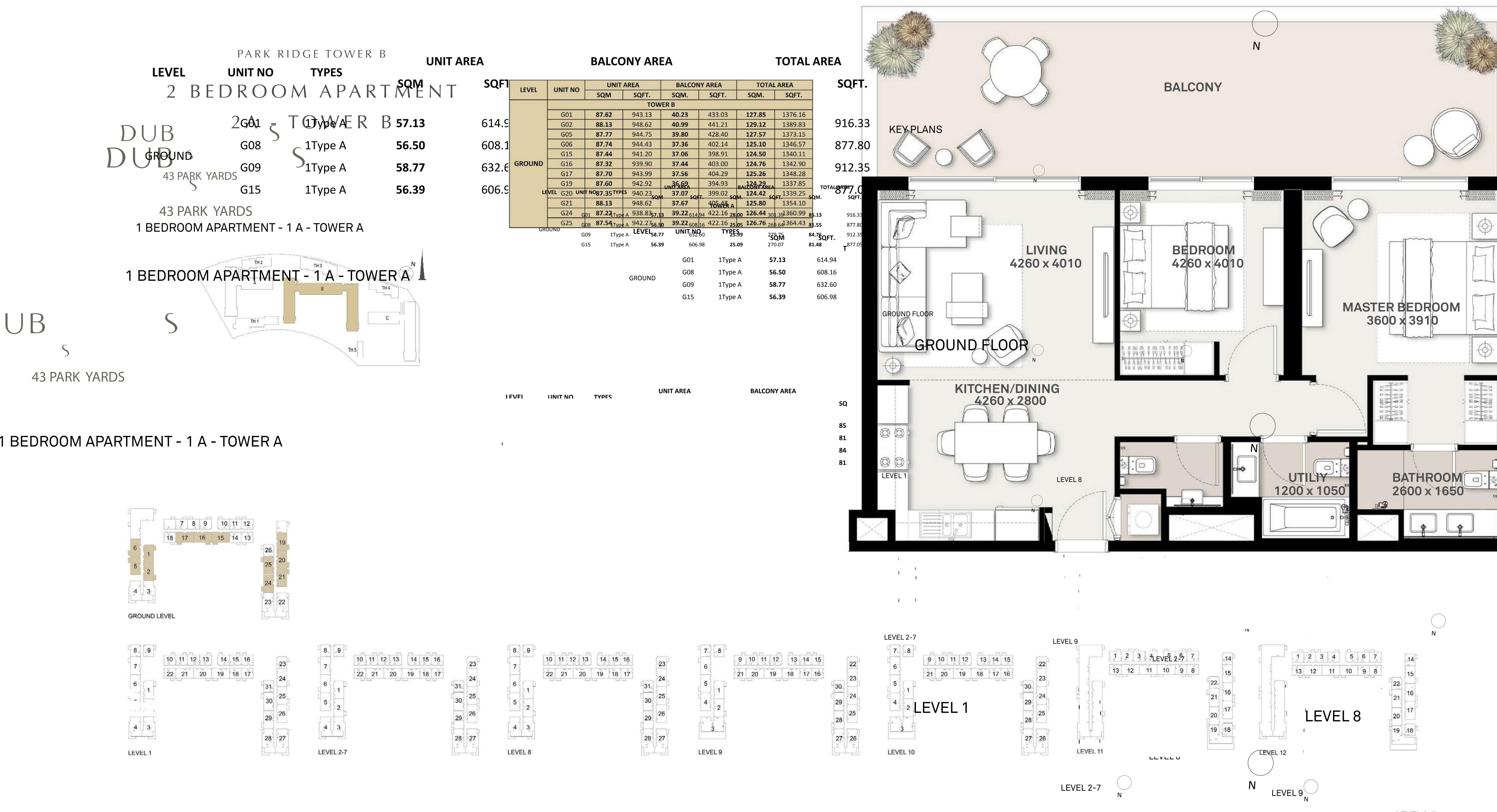


FLOOR PLAN 1. All dimensions are in imperial and metric, and measured from finish to finish excluding construction tolerances. 2. All materials, dimensions, and drawings are approximate only. 3. Information is subject to change without notice, at developer's absolute discretion. 4. Actual area may vary from the stated area. 5. Drawings not to scale. 6. All images used are for illustrative purposes only and do not represent the actual size, features, specifications, fittings, and furnishings. 7. The developer reserves the right to make revisions / alterations, at it's absolute discretion, without any liability whatsoever.

PARK RIDGE BY

EMARK

LEVEL 9



DUBAI HILLS

ESTATE

GREEN SQUARE

FLOOR PLAN 1. All dimensions are in imperial and metric, and measured from finish to finish excluding construction tolerances. 2. All materials, dimensions, and drawings are approximate only. 3. Information is subject to change without notice, at developer's absolute discretion. 4. Actual area may vary from the stated area. 5. Drawings not to scale. 6. All images used are for illustrative purposes only and do not represent the actual size, features, specifications, fittings, and furnishings. 7. The developer reserves the right to make revisions / alterations, at it's absolute discretion, without any liability whatsoever.

PARK RIDGE BY

FAAAR

PARK RIDGE TOWER B TOTAL AREA 2 BELEVELO O MITAOPA RTYPES/1 EN T SQM SQFT. GARDEN SQFT. 798.25 **180.09** 1938.47 105.93 1140.22 74.16 765.21 **176.28** 1897.47 **105.19** 1132.26 **71.09** TOWER B **KEY PLANS 57.13** 28.00 1Type A 614.94 301.39 85.13 916.33 25.05 877.80 1Type A 56.50 608.16 269.64 81.55 632.60 LEVEL 1Type A 58.77 877.05 56.39 1Type A 606.98 43 PARK YARDS MASTER BEDROOM 3600 x 3910 1 BEDROOM APARTMENT - 1 A - TOWER A DINING 4260 x 2800 614.94 1 BEDROOM APARTMENT - 1 A - TOWER A **GROUND FLOOR** GF UND FLOOR 43 PARK YARDS LIVING 4260 x 4010 1 BEDROOM APARTMENT - 1 A - TOWER A LEVEL 1 **GROUND LEVEL** LEVEL LEVEL 8 LEVEL 9 LEVEL 1 LEVEL 2-7 LEVEL 2-7 LEVEL 9

FLOOR PLAN 1. All dimensions are in imperial and metric, and measured from finish to finish excluding construction tolerances. 2. All materials, dimensions, and drawings are approximate only. 3. Information is subject to change without notice, at developer's absolute discretion. 4. Actual area may vary from the stated area. 5. Drawings not to scale. 6. All images used are for illustrative purposes only and do not represent the actual size, features, specifications, fittings, and furnishings. 7. The developer reserves the right to make revisions / alterations, at it's absolute discretion, without any liability whatsoever.

PARK RIDGE BY

ENAR

DUB

5

GREEN SQUARE

PARK RIDGE TOWER B

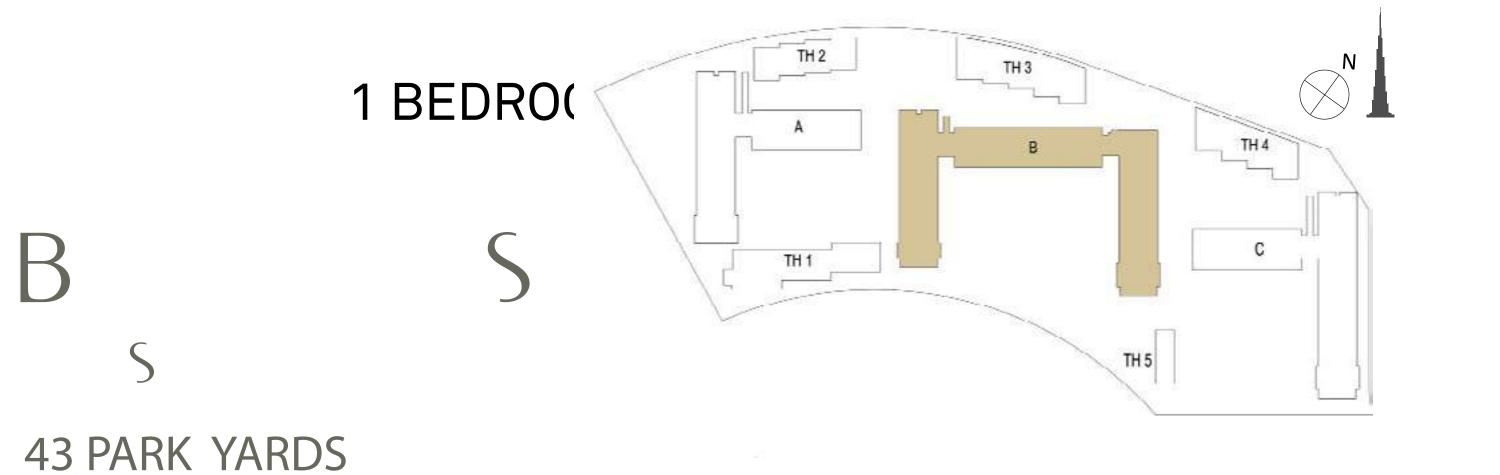
2 BEDROOM APARTMENT

DUB 2C - JOWER B

OUB 5

43_PARK YARDS

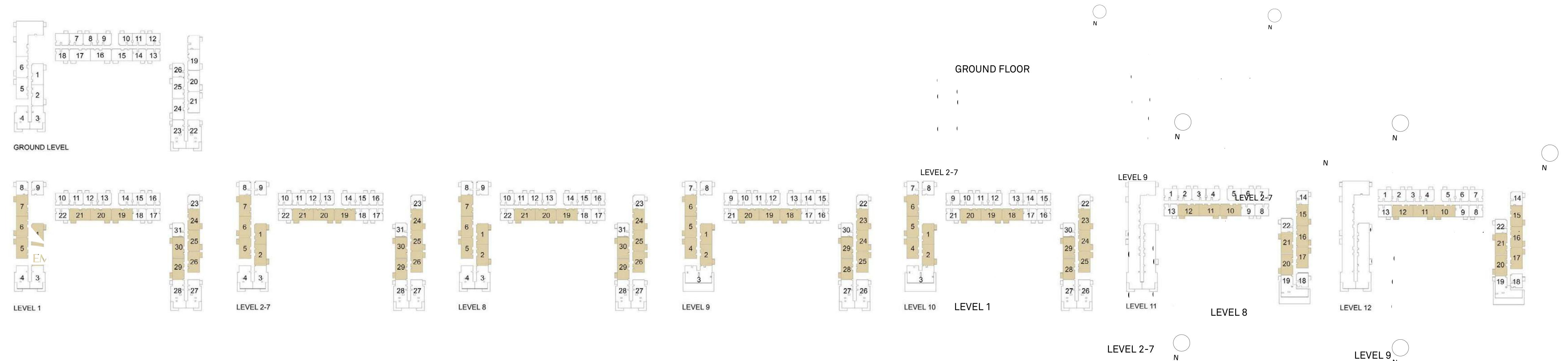
43 PARK YARDS 1 BEDROOM APARTMENT - 1 A - TOWER A



1 BEDROOM APARTMENT - 1 A - TOWER A

LEVEL	UNITNO	UNIT AREA		BALCON	NY AREA	TOTAL AREA		
LEVEL	UNIT NO	SQM	SQFT.	SQM.	SQFT.	SQM.	SQFT.	
GROUND			TOW	ER B				
	101	87.62	943.13	5.18	55.76	92.80	998.89	
	102	88.13	948.62	5.18	55.76	93.31	1004.38	
	105	87.77	944.75	5.18	55.76	92.95	1000.51	
	106	87.74	944.43	5.18	55.76	92.92	1000.19	
	107	87.23	938.94	5.18	55.76	92.41	994.70	
LEVEL 01	119	87.44	941.20	5.18	55.76	92.62	996.96	
	120	87.32	939.90	5.18	55.76	92.50	995.66	
	121	87.70	943.99	5.18	55.76	92.88	999.75	
	124	87.60	942.92	5.18 _{NIT A}	REA 55.76	92.78LCO	NY AREA .68	
	LEYZEL	UNIT. NO	TXBES.23	som18	s55-7.6	3 2,53	935,99	
	126	88.13	948.62	5.18	55.76 TO	WER93.31	1004.38	
	129	850.22	1т998483	575118	654.946	22.60	996159	
	130	8754	1T962A27	565508	655.166	93.73	928993	
	GROUND 201	8 ₹7,62	1T963A13	585718	632.666	93.89	99898	
	202	88.13	1T968A62	565348	655.986	93.84	1004.38	
	205	87.77	944.75	5.18	55.76	92.95	1000.51	
	206	87.74	944.43	5.18	55.76	92.92	1000.19	
	207	87.23	938.94	5.18	55.76	92.41	994.70	
	219	87.44	941.20	5.18	55.76	92.62	996.96	
LEVEL 02-07	220	87.32	939.90	5.18	55.76	92.50	995.66	
	221	87.70	943.99	5.18	55.76	92.88	999.75	
	224	87.60	942.92	5.18	55.76	92.78	998.68	
	225	87.35	940.23	5.18	55.76	92.53	995.99	
	226	88.13	948.62	5.18	55.76	93.31	1004.38	
	229	87.22	938.83	5.18	55.76	92.40	994.59	
	230	87.54	942.27	5.18	55.76	92.72	998.03	
	801	87.62	943.13	5.18	55.76	92.80	998.89	
	802	88.13	948.62	5.18	55.76	93.31	1004.38	
	805	87.77	944.75	5.18	55.76	92.95	1000.51	
	806	87.74	944.43	JNIT AREA	55.76	92,92	1000 19 Y AREA	
VEL (JNIT NO	TNPES	938.94	5.18	55.76	92.41	994.70	
	819	87.44	941.20M	5.18 SC	FT. 55.76	SQIM	996.96T.	
LEVEL 08	820	87.32	939.90	5.18	55.TQWE	R A _{92.50}	995.66	
	G0 8 21	1 T 870 <i>E</i> 76	94357913	5.18 614	1.9455.76	2890088	99 3 07/539	
	G0824	1T\$7€A	94258250	5.18 ₆₀	8.16 ^{55.76}	25,6578	99369864	
DUND	025	87.35	940.23	E 10	EE 76	92.53	995.99	
	G09 826	1Type A 88.13	948.62	5.18	2.60 55.76	25.99 93.31	1004.38	
	G1§29	1Type A	93856339	5.18 600	5.9855.76	2599940	99275907	
	830	87.54	942.27	5.18	55.76	92.72	998.03	





FLOOR PLAN 1. All dimensions are in imperial and metric, and measured from finish to finish excluding construction tolerances. 2. All materials, dimensions, and drawings are approximate only. 3. Information is subject to change without notice, at developer's absolute discretion. 4. Actual area may vary from the stated area. 5. Drawings not to scale. 6. All images used are for illustrative purposes only and do not represent the actual size, features, specifications, fittings, and furnishings. 7. The developer reserves the right to make revisions / alterations, at it's absolute discretion, without any liability whatsoever.

PARK RIDGE BY

FAAAR

DUBAIHILS ESTATE

GREEN SQUARE

PARK RIDGE TOWER B

2 BEDROOM APARTMENT

DUB S

2 C - TOWER B

DUB

S

LEVEL UNIT NO TYPES SQM SQFT. SQM. SQFT. SQM.

43 PARK YARDS

TOWERA

43 PARK YARDS

GROUND G08 17ype A 56.50 608.16 25.05 269.64 81.55 63.7 632.60 25.99 279.75 84.76 635 17ype A 56.39 606.98 25.09 270.07 81.48

1 BEDRO(

A

1 BE

1 BEDROOM APARTMENT - 1 A - TOWER A

	LEVEL	UNIT NO	UNIT AREA		BALCONY AREA		TOTAL AREA	
	LLVLL		SQM	SQFT.	SQM.	SQFT.	SQM.	SQFT.
		901	87.62	943.13	5.18	55.76	92.80	998.89
		902	88.13	948.62	5.18	55.76	93.31	1004.38
		904	87.77	944.75	5.18	55.76	92.95	1000.51
		KEYSPL	A N83.74	944.43	5.18	55.76	92.92	1000.19
		906	87.23	938.94	5.18	55.76	92.41	994.70
	LEVEL 09	918	87.44	941.20	5.18	55.76	92.62	996.96
		919	87.32	939.90	5.18	55.76	92.50	995.66
		920	87.70	943.99	5.18	55.76	92.88	999.75
		923	87.60	942.92	5.18	55.76	92.78	998.68
TOTAL AREA		924	87.35	940.23	5.18	55.76	92.53	995.99
QM.	SQFT.	925	88.13	948.62	5.18	55.76	93.31	1004.38
		928	87.22	938.83	5.18	55.76	92.40	994.59
5.13	916.33	929	87.54	942.27	5.18	55.76	92.72	998.03
1.55	877.80	1001	87.62	943.13	5.18	55.76	92.80	998.89
4.76	912.35	1002	88.13	948.62	5.18	55.76	93.31	1004.38
1.48	877.05	1004	87.77	944.75	5.18	55.76	92.95	1000.51
		1005	87.74	944.43	5.18	55.76	92.92	1000.19
		1006	87.23	938.94	5.18	55.76	92.41	994.70
		1018	87.44	941.20	5.18	55.76	92.62	996.96
		1019	87.32	939.90	5.18	55.76	92.50	995.66
		1020	87.70	943.99	5.18	55.76	92.88	999.75
	LEVEL 10	1023	87.60	942.92	5.18	55.76	92.78	998.68
	LEVEL 10	ROUNDIFLO	OR 87.35	940.23	5.18	55.76	92.53	995.99
		1025	88.13	948.62	5.18	55.76	93.31	1004.38
		1028	87.22	938.83	5.18	55.76	92.40	994.59
		1029	87.54	942.27	5.18	55.76	92.72	998.03
		1110	87.44	941.20	5.18	55.76	92.62	996.96
	LEVEL 11 EVEL	1111	87.32	939.90	5.18 N	55.76	92.50	995.66
L		1112	87.68	943.78	5.18	55.76	92.86	999.54
		1115	87.60	942.92	5.18	55.76	92.78	998.68
		1116	87.35	940.23	JNIT SAREA	55.76	9BABCON	Y AREA99
		ANIT NO	TYPES 88.13	948 50 M	5.18 _{SO}	FT. 55.76	SON 31	100007
		1120	87.23	938.94	5.18	55TOWE	R A 92.41	994.70
		G01 G01	87.54 1Type A 87.44	942.27 57.13	5.18	55.76 55.76	92.72 28.00	998.03 301.39
		1210	87.44	941.20	In the second second		92.62	996.96
GR	OUND	G0811	17 ₈ /p.g.A	93956050	5.18 608	3.16 _{55.76}	25 ₉ 95 ₅₀	9936.864
3.	OOND	G 09 12	17877p68A	94357877	5.18 632	2.6055.76	2599986	99297.9475
	LEVEL 12	G1215	1-87269	942-9239	5.18 600	5.9855.76	25.0978	99876807
	PRODUCTOR AND IN	1216	87.35	940.23	5.18	55.76	92.53	995.99
	L	EVE ₁₂ 17	88.13	948.62	5.18	55. ₹Æ VE	8 93.31	1004.38
		1220	87.23	938.94	5.18	55.76	92.41	994.70
		1221	87.54	942.27	5.18	55.76	92.72	998.03
						ノ <u> </u>		



FLOOR PLAN 1. All dimensions are in imperial and metric, and measured from finish to finish excluding construction tolerances. 2. All materials, dimensions, and drawings are approximate only. 3. Information is subject to change without notice, at developer's absolute discretion. 4. Actual area may vary from the stated area. 5. Drawings not to scale. 6. All images used are for illustrative purposes only and do not represent the actual size, features, specifications, fittings, and furnishings. 7. The developer reserves the right to make revisions / alterations, at it's absolute discretion, without any liability whatsoever.

PARK RIDGE BY

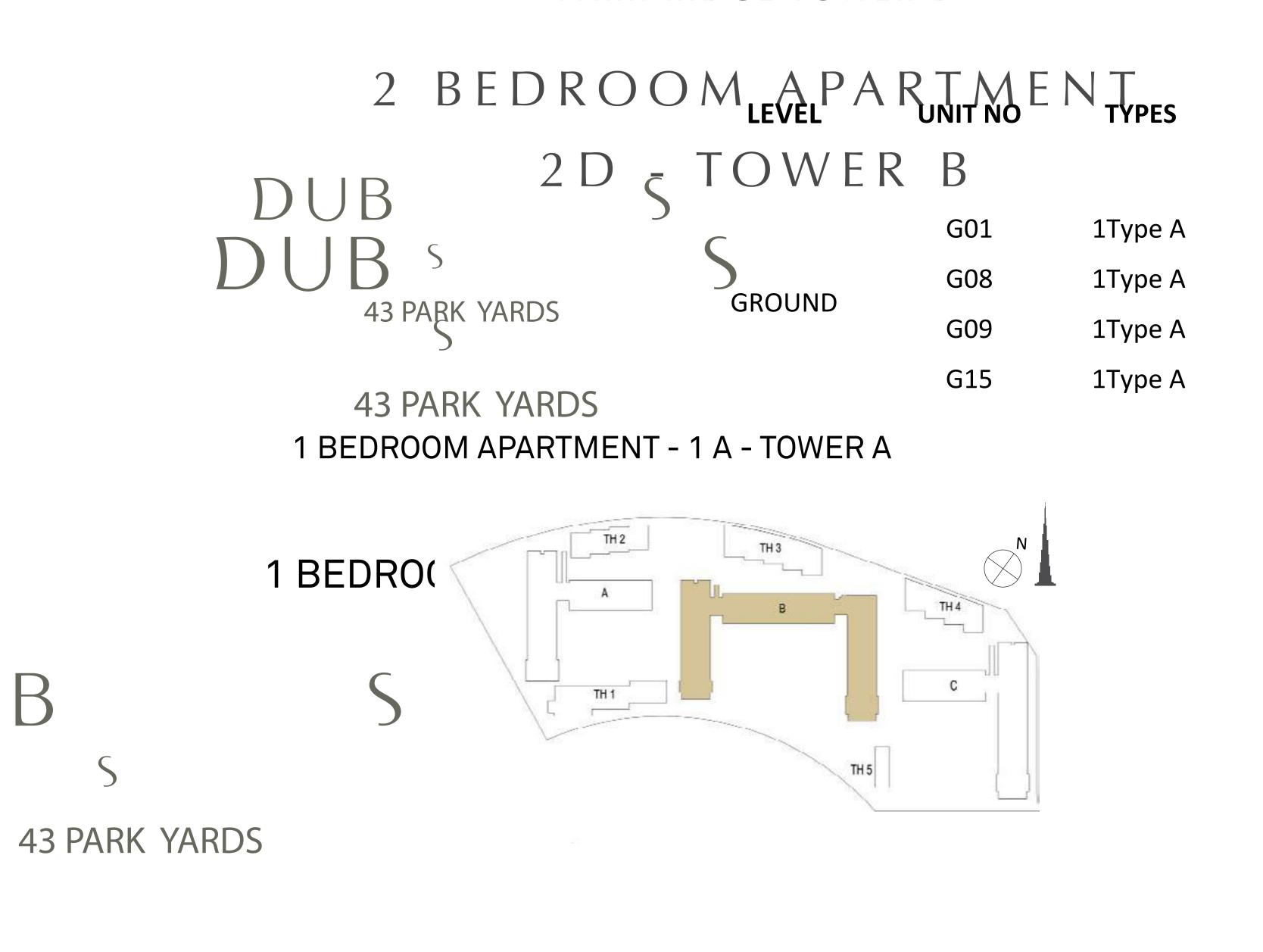
ENALS

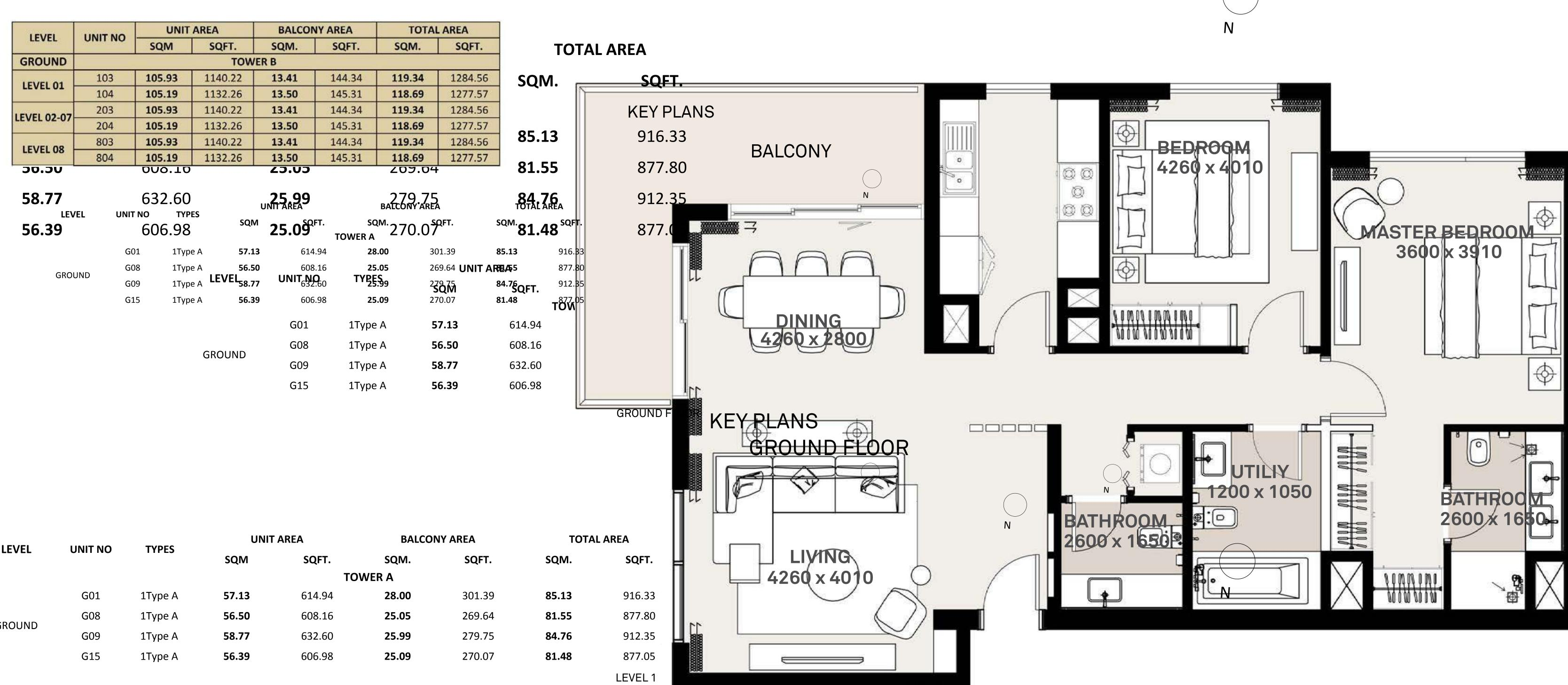
DUBAIHILLS ESTATE

GREEN SQUARE

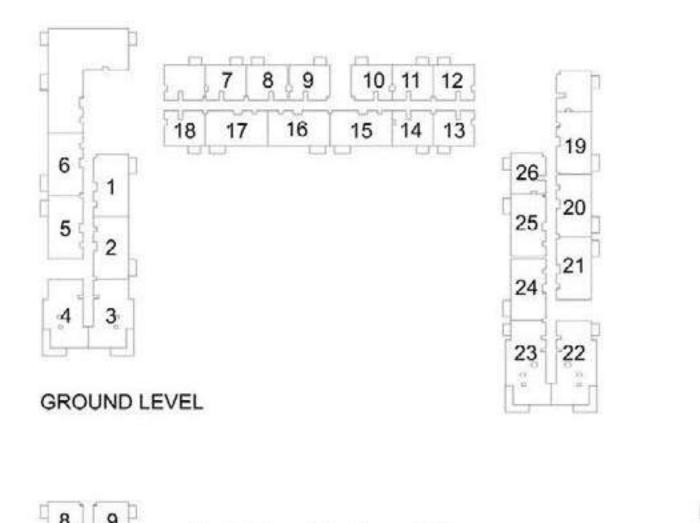
KEY PLANS

PARK RIDGE TOWER B

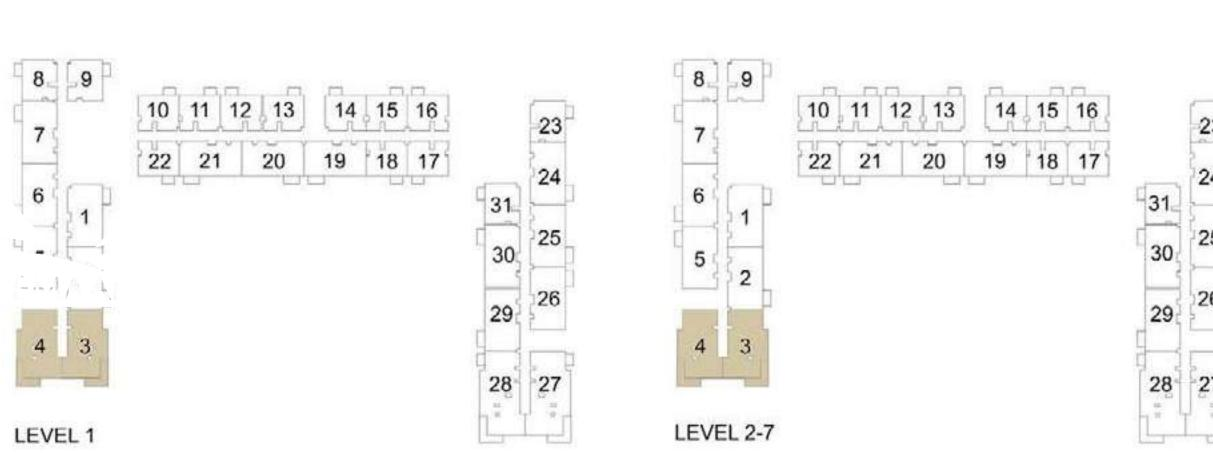


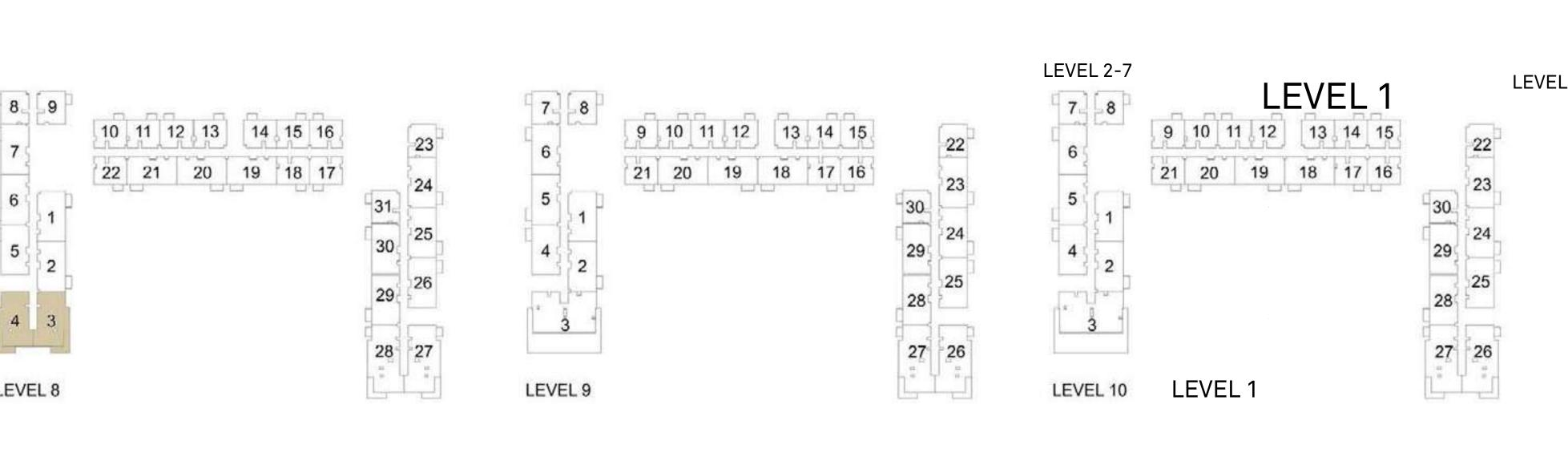


GROUND FLOOR



1 BEDROOM APARTMENT - 1 A - TOWER A





LEVEL 2-7

7. 8 LEVEL 1

1 2 3 4 LEVEL 2-7, 7

14

6 21 20 19 18 17 16

23

30

24

24

29

24

21 16

21 17

N

LEVEL 11

LEVEL 12

LEVEL 12

LEVEL 12

LEVEL 12

LEVEL 9

LEVEL 2-7

FLOOR PLAN 1. All dimensions are in imperial and metric, and measured from finish to finish excluding construction tolerances. 2. All materials, dimensions, and drawings are approximate only. 3. Information is subject to change without notice, at developer's absolute discretion. 4. Actual area may vary from the stated area. 5. Drawings not to scale. 6. All images used are for illustrative purposes only and do not represent the actual size, features, specifications, fittings, and furnishings. 7. The developer reserves the right to make revisions, at it's absolute discretion, without any liability whatsoever.

PARK RIDGE BY

EMAAR

GREEN SQUARE

YARDS

3 BEDROOM APARTMENT

3 A 5 TOWER B

DUB 5 S

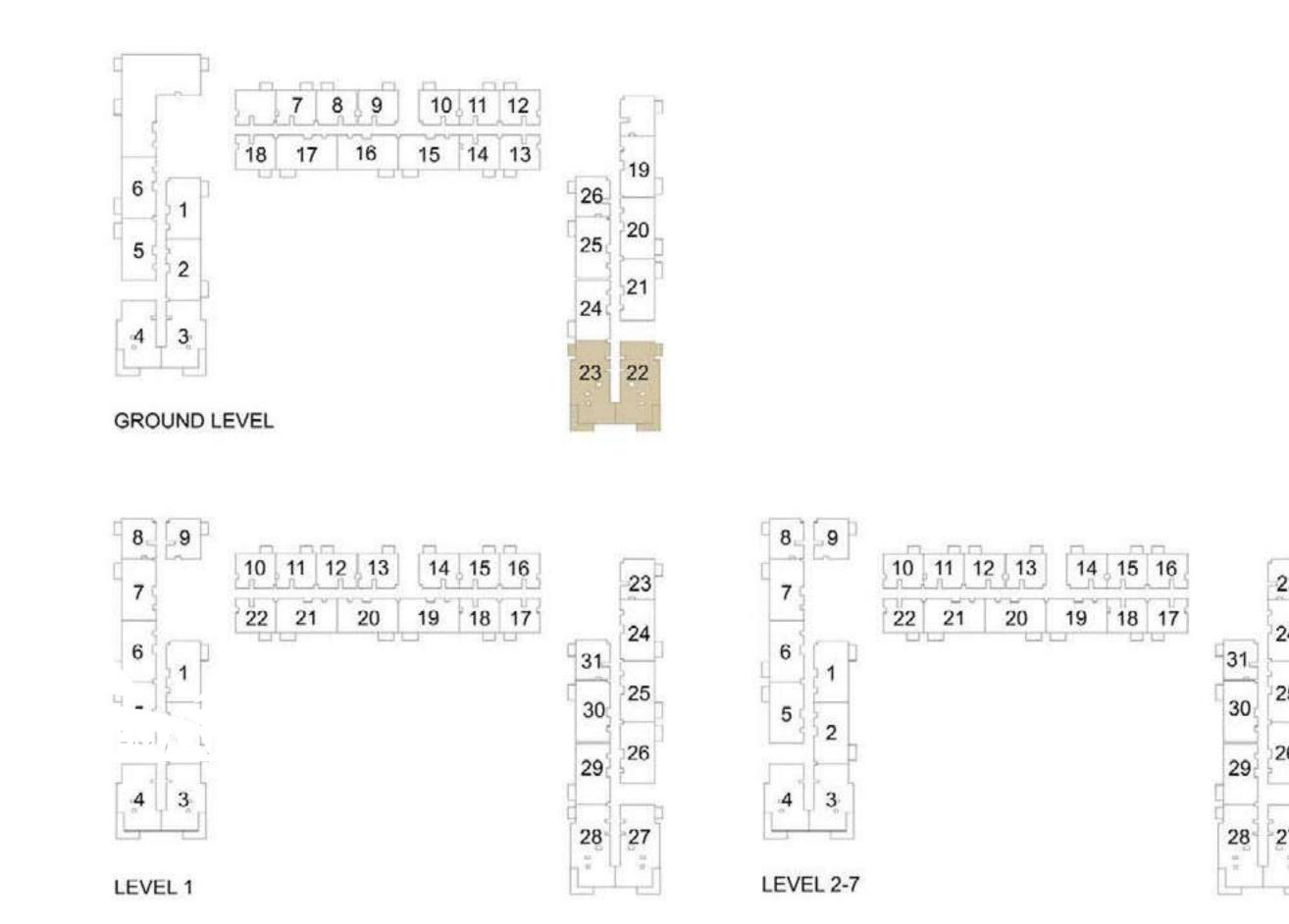
APARTMENT - 1 A - TOWER A

43 PARK YARDS
1 BEDROOM APARTMENT - 1 A - TOWER A

1 BEDROOM APARTMENT - 1 A - TOWER A

1 BEDROOM APARTMENT - 1 A - TOWER A

43 PARK YARDS



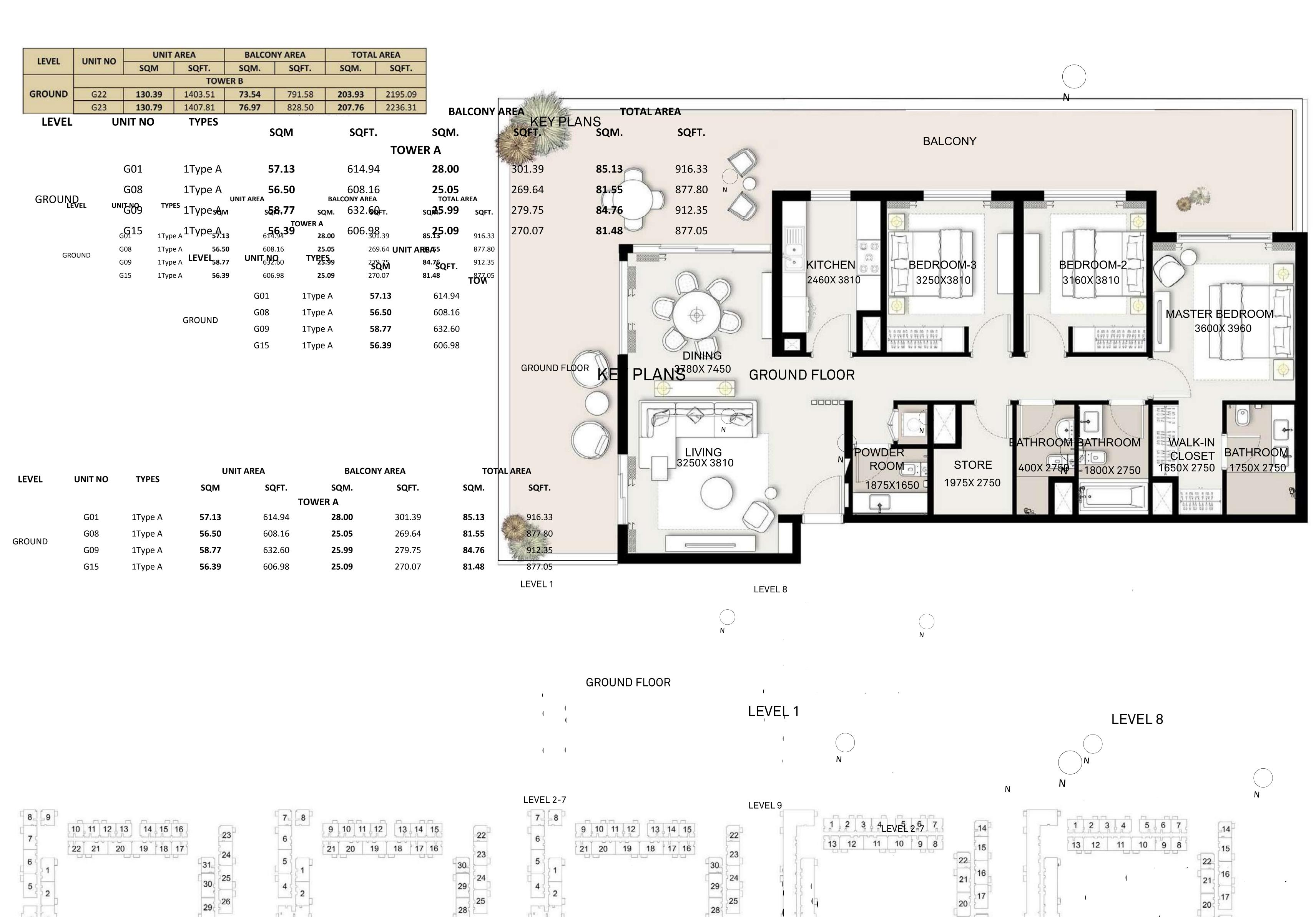
KEY PLANS

LEVEL 11

LEVEL 2-7

LEVEL 8

LEVEL 9



FLOOR PLAN 1. All dimensions are in imperial and metric, and measured from finish to finish excluding construction tolerances. 2. All materials, dimensions, and drawing to the state only. 3. Information is subject to change without notice, at developer's absolute discretion. 4. Actual area may vary from the stated area. 5. Drawings not to scale. 6. All images used are for illustrative purposes only and do not represent the actual size, features, specifications, fittings, and furnishings. 7. The developer reserves the right to make revisions / alterations, at it's absolute discretion, without any liability whatsoever.

LEVEL 9

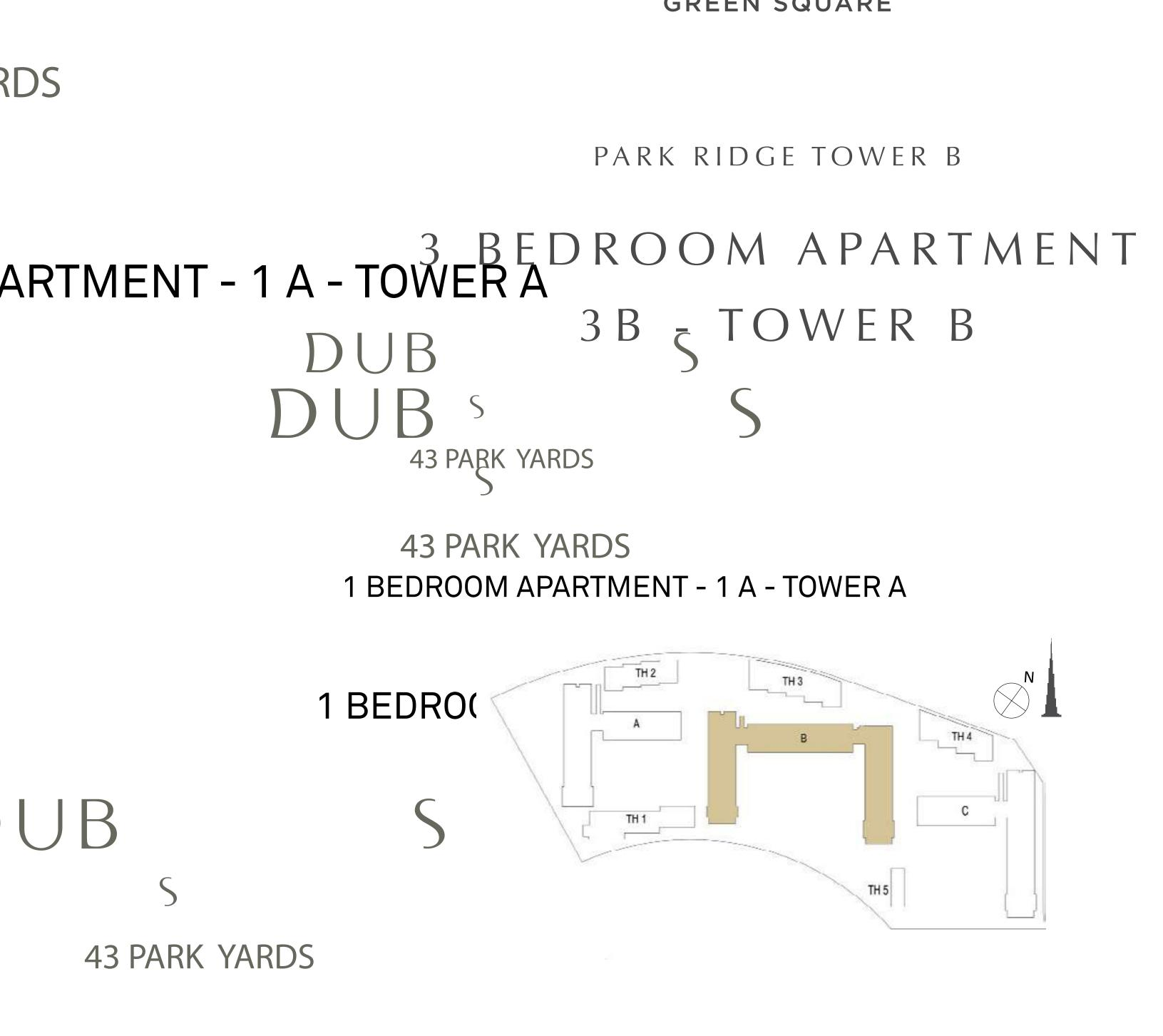
PARK RIDGE BY

ENARL RIDGE BY

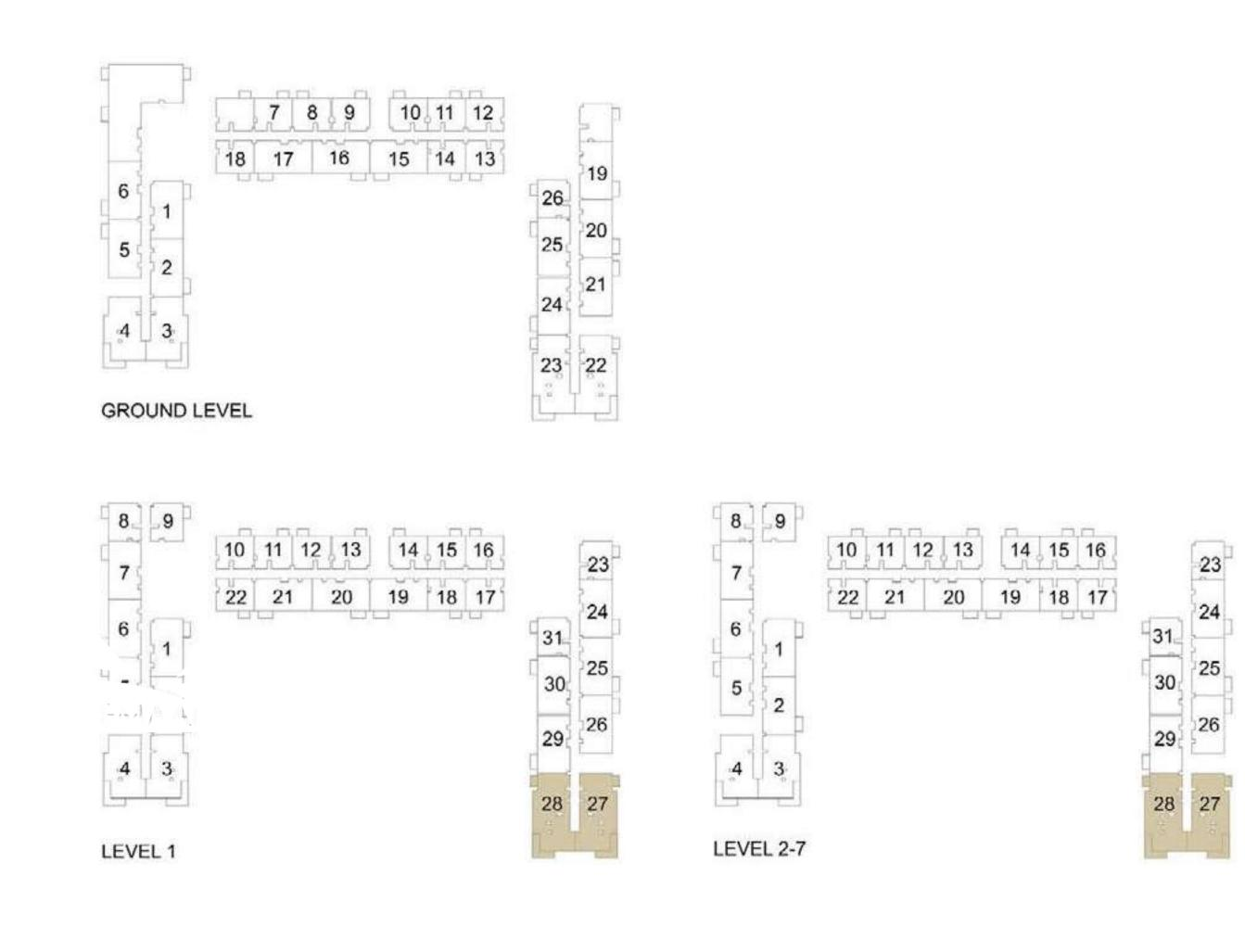
ENARL RIDGE BY


5 DUBAIHILLS ESTATE GREEN SQUARE

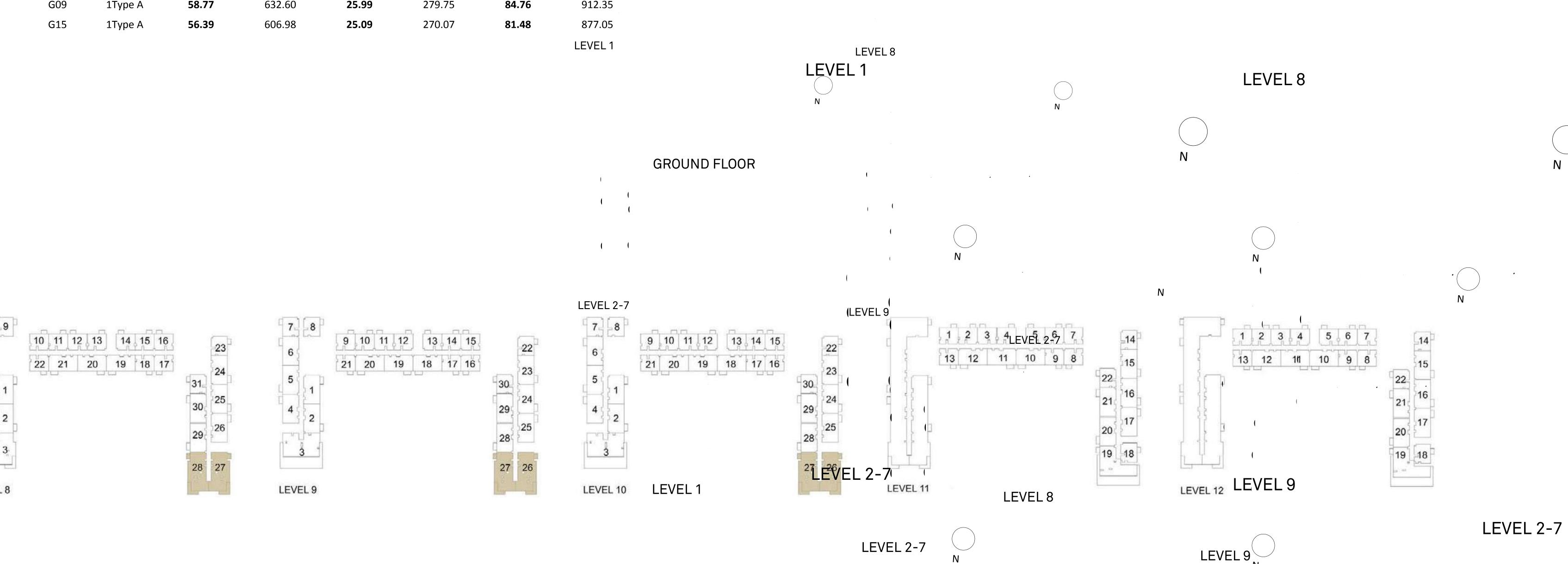
KEY PLANS











FLOOR PLAN 1. All dimensions are in imperial and metric, and measured from finish to finish excluding construction tolerances. 2. All materials, dimensions, and drawings are approximate only. 3. Information is subject to change without notice, at developer's absolute discretion. 4. Actual area may vary from the stated area. 5. Drawings not to scale. 6. All images used are for illustrative purposes only and do not represent the actual size, features, specifications, fittings, and furnishings. 7. The developer reserves the right to make revisions, at it's absolute discretion, without any liability whatsoever.

PARK RIDGE BY

FAAAR



LEVEL 1

FLOOR PLAN 1. All dimensions are in imperial and metric, and measured from finish to finish excluding construction tolerances. 2. All materials, dimensions, and drawings are approximate only. 3. Information is subject to change without notice, at developer's absolute discretion. 4. Actual area may vary from the stated area. 5. Drawings not to scale. 6. All images used are for illustrative purposes only and do not represent the actual size, features, specifications, fittings, and furnishings. 7. The developer reserves the right to make revisions, at it's absolute discretion, without any liability whatsoever.

LEVEL 9

LEVEL 1

LEVEL 2-7


LEVEL 12

LEVEL 9

LEVEL 9

LEVEL 8

LEVEL 2-7



FLOOR PLAN 1. All dimensions are in imperial and metric, and measured from finish to finish excluding construction tolerances. 2. All materials, dimensions, and drawings are approximate only. 3. Information is subject to change without notice, at developer's absolute discretion. 4. Actual area may vary from the stated area. 5. Drawings not to scale. 6. All images used are for illustrative purposes only and do not represent the actual size, features, specifications, fittings, and furnishings. 7. The developer reserves the right to make revisions / alterations, at it's absolute discretion, without any liability whatsoever.

EMAAR